ERIA RIN STATEMENT No. 3

Addressing Inequality in East Asia through Regional Economic Integration

ERIA RESEARCH INSTITUTE NETWORK



FOREWORD

I would like to express my appreciation and thanks to Dr. Josef T. Yap for drafting the Research

Institute Network (RIN) Statement on "Addressing Inequality in East Asia through Research

Economic Integration".

This statement is supported by RIN members; Jenny Corbett (Australia), Tutiaty Abdul Wahab

(Brunei), Chheang Vannarith (Cambodia), Zhao Jianglin (China), Biswajit Dhar (India), Yose Rizal

Damuri (Indonesia), Daisuke Hiratsuka (Japan), Chang Jae Lee (Korea), Leeber Leebouapao (Laos),

Zakariah Rashid (Malaysia), Sandar Oo (Maynmar), Gary Hawke (New Zealand), Josef T. Yap

(Philippines), Hank Lim (Singapore), Wisarn Pupphavesa (Thailand), and Vo Tri Thanh (Vietnam).

I would like also to register my appreciation and thanks to various members of RIN in submitting

their comments, views and perspectives that are certainly useful for writing the final text of the 3rd

RIN Statement.

Hank LIM

Chairperson, Research Institute Network Meeting

2

RESEARCH INSTITUTE NETWORK (RIN)

The Research Institute Network consists of research institutes from 16 East Asia Summit countries. Economic Research Institute for ASEAN and East Asia (ERIA) requests Research Institute Network for continued cooperation in the following:

- To support ERIA's research activity through providing ERIA with country information and research findings from individual countries and giving advice to ERIA's research theme and policy recommendations;
- To encourage the dissemination of ERIA's research outcome to policymakers and political leaders who implement policy as well as opinion leaders in the countries;
 - To support ERIA's capacity building programs;
- While ERIA will seek the best available talent for its research activities, it will look especially for participation from within members of Network.

Australia : Australian National University (ANU)

Brunei : Brunei Darussalam Institute of Policy & Strategic Studies (BDIPSS)

Cambodia : Cambodian Institute for Cooperation and Peace (CICP)

China : Chinese Academy of Social Sciences (CASS)

India : Research and Information System for Developing Countries (RIS)

Indonesia : Centre for Strategic and International Studies (CSIS)

Japan : Institute of Developing Economies (IDE-JETRO)

Korea : Korea Institute for International Economic Policy (KIEP)

Laos : National Economic Research Institute (NERI)

Malaysia : Malaysian Institute of Economic Research (MIER)

Myanmar : Yangon Institute of Economics (YIE)

New Zealand: New Zealand Institute of Economic Research (NZIER)

Philippines: Philippine Institute for Development Studies (PIDS)

Singapore : Singapore Institute of International Affairs (SIIA)

Thailand: Thailand Development Research Institute (TDRI)

Vietnam : Central Institute for Economic Management (CIEM)

Addressing Inequality in East Asia through Regional Economic Integration

Josef T. Yap*

Abstract

Over the past two decades, inequality—as conventionally measured—has been rising in many countries, including those in East Asia. Inequality relates to both outcomes (income, expenditure, and wealth) and opportunity, which relates to resources at an individual's disposal. The main economic causes of the rise in inequality are technological progress, globalization, and market-oriented reform that have led to increasing skill premiums and returns to human capital, a falling share of labor income, and increasing spatial inequality. However, inequality is the result of political forces as much as economic ones. Governments may fail in their role to ensure equality of opportunity. Regulatory capture may also prevent governments from addressing market failure and reducing rent-seeking activities. Addressing inequality is important because of the threat to long-term economic growth. Rising inequality erodes the middle class, which is the backbone of society; adversely affects incentives and motivation of workers in sectors that fall behind, thereby lowering labor productivity; hampers investment in human capital because lower income classes do not have access to credit; and, in general, undermines social cohesion. Policies to reduce inequality include more efficient fiscal policy, which includes allocating more resources to public education and human resource development in general; interventions to address lagging regions including infrastructure to improve physical connectivity; and measures to generate more employment-friendly economic growth, including policies to assist small and medium enterprises (SMEs). Regional integration in East Asia has made a significant impact on inequality particularly the spatial component as it has been anchored on regional production networks. The latter have been established through flows of foreign direct investment creating agglomeration effects in recipient countries. The more relevant policy interventions in this context are improving physical infrastructure to maximize the benefits of agglomeration and to assist SMEs in latching on to regional production networks. Better infrastructure and a greater role for SMEs are also the pillars of a strategy to rebalance economic growth in East Asia. Rebalancing economic growth, especially if rebalancing at the domestic level and rebalancing at the regional level are linked, will likely reduce inequality.

^{*} President, Philippine Institute for Development Studies (PIDS). This paper was written under the auspices of the Research Institute Network (RIN) of the Economic Research Institute for ASEAN and East Asia (ERIA). The author benefited from comments of Supang Chantavanich (Professor, Asian Research Centre for Migration, Chulalongkorn University), Premjai Vungsiriphisal (Senior Researcher, Asian Research Centre for Migration, Chulalongkorn University) and RIN members. The excellent research assistance of Winona Rei R. Bolislis, Research Analyst II in PIDS, is gratefully acknowledged. The usual disclaimer applies.

I. Introduction

Inequality has become a prominent issue, particularly in the aftermath of the 2008 global financial crisis. Arguably, the most significant event was the Occupy Wall Street movement, where protesters adopted the slogan "the 99 percent". They brought attention to the claim that only one percent of the US population was unaffected by the crisis. A more accurate representation is that the income of the US middle class hardly changed in the three decades before the crisis (Stiglitz 2012). Meanwhile, the Middle East was the epicenter of uprisings against governments, which were perceived to foster social, political, and economic inequality. From a slightly longer historical perspective, the dramatic shift to the left in the leadership in Latin America in the past 15 years can be traced to the deep-seated inequality in that region (Castañeda 2006). A recent publication by the Organisation for Economic Co-operation and Development highlights the increase in income inequality in 17 of its 22 member countries in the past three decades (OECD 2011). East Asia has not been spared this trend.

East Asia has been the most dynamic economic region during the past 25 years. The reduction in poverty incidence during this period has been dramatic. However, inequality has been rising. The Asian Development Bank (ADB) reports that "of 28 countries that have comparative data between the 1990s and 2000s, 11-accounting for about 82% of developing Asia's population-experienced rising inequality of per capita expenditure or income, as measured by the Gini coefficient." One major reason this has raised concern is because the rising inequality sharply contrasts with the "growth with equity" experience of the "East Asian miracle" in the 1960s and 1970s.

The terms "inequality" and "inequity" mean different things. Inequality primarily refers to the condition of being unequal, and usually relates to things that can be expressed in numbers. Inequity, meaning injustice or unfairness, usually relates to more qualitative matters. Perhaps the best way to state it is that inequality is a necessary but not a sufficient condition for inequity to exist. The literature also deals with "inequality" more than "inequity". For these two reasons, this paper will deal primarily with inequality. However, there is an implicit assumption that the growing inequality in East Asia reflects growing inequity.

The data in Table 1 show that for the 10 East Asian countries² included in the ADB report, five have significant increases in inequality: China, India, Indonesia, Korea, and Lao PDR; one has a significant

¹ ADB (2012), page 38.

² For this paper, "East Asia" refers to the original members of the East Asia Summit or ASEAN+6. The data in Table 1 use conventional measures of inequality. A more accurate measure of inequality would take into account the dynamics of poverty. The static concept of poverty assumes that the "poor" at the bottom of the distribution comprise the same families over time. An application of dynamics to the Philippines can be found in Reyes, et al. (2011). In their study a distinction is made between the "chronic" poor and the "transient" poor.

decrease: Thailand; and the rest have more or less the same level of inequality. While only half of the countries recorded a rise in inequality, China, India, and Indonesia alone account for 83 percent of the population of the ASEAN+6 countries. Meanwhile, income inequality has risen sharply in Singapore between 2000 and 2010 (Bhaskaran et al. 2012).

Table 1: Trends in inequality in developing Asia

| | | | Gini Coefficients | | | Quintil | le ratios | |
|-------------------------|-----------------|---------------|-------------------|-------|----------------------------|---------|-----------|----------------------------|
| Economy | Initial Year | Final Year | 1990s | 2000s | Annualized growth rate (%) | 1990s | 2000s | Annualized growth rate (%) |
| China, People's Rep. of | 1990 | 2008 | 32.4 | 43.4 | 1.6 | 5.1 | 9.6 | 3.6 |
| Korea, Rep. of | 1992 | 2010 | 24.5 | 28.9 | 0.9 | - | - | - |
| India | 1993 | 2010 | 32.5 | 37.0 | 0.7 | 4.8 | 5.7 | 1.1 |
| Cambodia | 1994 | 2008 | 38.8 | 37.9 | -0.1 | 5.8 | 6.1 | 0.3 |
| Indonesia | 1990 | 2011 | 29.2 | 38.9 | 1.4 | 4.1 | 6.6 | 2.2 |
| Lao People's Dem. Rep. | 1992 | 2008 | 30.4 | 36.7 | 1.2 | 4.3 | 5.9 | 1.9 |
| Malaysia | 1992 | 2009 | 47.7 | 46.2 | -0.2 | 11.4 | 11.3 | 0.0 |
| Philippines | 1991 | 2009 | 43.8 | 43.0 | -0.1 | 8.6 | 8.3 | -0.2 |
| Thailand | 1990 | 2009 | 45.3 | 40.0 | -0.6 | 8.8 | 7.1 | -1.2 |
| Viet Nam | 1992 | 2008 | 35.7 | 35.6 | 0.0 | 5.6 | 5.9 | 0.2 |

Source: ADB, Worldbank PovcalNet, CIA, 2012

Japan, Australia, and New Zealand are among the 17 OECD member countries that experienced an increase in inequality (OECD 2011). All three countries experienced rising inequality between the mid-1980s and late 2000s with New Zealand recording the largest increase. The level of inequality, however, is far lower than that of developing East Asia.

Inequality by itself is not a cause for concern. Income cannot be expected to be equal among members of society because of varying abilities and circumstances. Rising inequality automatically becomes a concern if it is accompanied by an increase in poverty incidence. However, the experience in East Asia has been that of rising inequality and a decline in poverty incidence.

In this context, the more important questions that have to be addressed are as follows (Kanbur 2010):

- Why should rising inequality be a concern if poverty is falling?
- If the concern is valid, what should be done and what is the role of government?
- What specific forms of inequality—in assets, between genders, and between ethnicities and other salient groups—in various economies should be addressed in order to spur economic growth?

The next section of the paper explains why rising inequality is a concern. Section III explores the causes of the rise in inequality, particularly in East Asia. One interesting finding is that factors that brought about faster economic growth may have also caused inequality to rise. Understanding the causes of inequality is important in order to identify the correct policies to address the problem. This is the subject of Section IV. The relationship of regional economic integration and inequality in Section V consolidates the discussion.

II. Consequences of Rising Inequality: Why is it a Concern?

The traditional view of economists on inequality is largely based on the Kuznets curve, which shows the relationship between inequality and per capita income to be an inverted-U. At low income levels, economic growth tends to create more income inequality. The flip side is that inequality is beneficial for development, which is the main tenet of the classical hypothesis.³ The argument is that since the marginal propensity to save increases with wealth, inequality brings more assets to individuals with a higher marginal propensity to save. This raises aggregate savings, investment, and economic growth.

At a critical threshold, further rises in per capita income lead to a more equitable distribution of income. What seems to happen is that once nations pass a critical threshold level of income, government expenditures on health, education, social security, and other social and human capital areas tend to rise relative to total expenditures in the economy as public revenues rise (Cypher and Dietz 2009).

A similar empirical inverted-U relationship between economic development and regional inequality was estimated. This phenomenon largely depends on the role of migration. In the neoclassical framework, which assumes decreasing marginal product of labor, workers move from a laborabundant location to a labor-scarce one, attracted by higher wages. Since migration leads to factor price equalization, this implies faster and more complete income convergence. ⁴ In other words, inequality declines.

The missing component in this explanation is the initial income inequality, i.e., why industries agglomerate in the first place. A possible explanation is provided by the new economic geography (NEG) models. The main factor in this framework is trade cost, particularly transportation. High trade costs lead to dispersion as firms locate near consumers. As trade costs decline, firms that experience

_

³ The most cited study is Kaldor (1955).

⁴ Hamaguchi and Zhao (2011) cite the seminal work of Williamson (1965) on the relationship between economic development and regional inequality. The explanation of the role of migration is quoted from Hamaguchi and Zhao, page 402, citing Magrini (2004).

increasing returns to scale tend to locate near bigger markets because of the attendant scale economies. Meanwhile, the lower trade costs allow them to service their traditional markets. At extremely low levels of trade costs, firms move from the high cost industrial agglomeration to the lower cost periphery. NEG models show that regional income disparity increases with agglomeration and then equalizes with dispersion, a finding that is consistent with the seminal work in this area.⁵

If the aforementioned empirical relationships are robust, then policymakers should be concerned more about economic growth and technological development. *Inequality should not be a major concern since it will eventually decline*. Policies should put more emphasis on generating economic growth or improving technology to lower transportation and trade costs. This can be described as the passive approach to inequality.

A key feature that bolsters the passive approach to inequality is the decline in poverty incidence that accompanied the rise in inequality. This corresponds to the East Asian experience in the past 25 years. In terms of the Kuznets curve, the nine ASEAN+6 countries that experienced rising inequality may be in the left side of the curve. The discussion then shifts to the first issue that was raised earlier: Why should rising inequality be a concern if poverty is falling?

One reason is that rising inequality can indicate—albeit indirectly and inconclusively—that a significant portion of the population is becoming absolutely worse off even during a period when poverty incidence is declining (Kanbur 2010). This implies that the depth of poverty may have remained the same or increased. Similarly, if the rate of population growth is higher than the rate of decline of poverty incidence, the absolute number of the poor will increase. This will likely show up as an increase in the measure of inequality. Policymakers must be aware of these possibilities when assessing the poverty situation.

The passive approach to inequality is the wrong policy stance if the validity of the empirical relationships on which it is based is questionable. For example, the Kuznets hypothesis was evaluated in later years and the results are generally mixed (Kanbur 2010). The latest empirical work deals with "growth spells", which are episodes where growth accelerates to a higher rate and falls again (Berg and Ostry 2011). The framework distinguishes between accelerating growth in the short run and sustaining it over the longer term. The latter depends on structural factors and institutional underpinnings.

The results show that income distribution is one of the more robust and important factors associated with growth duration. In other words, if rising inequality is not addressed directly, long-term growth

8

⁵ The explanation of the new economic geography is taken from Hamaguchi and Zhao (2011), page 402, who cite Fujita et al. (1999).

will be threatened. One likely scenario is that widening inequality will lead to the hollowing out of the middle class. Birdsall (2010) articulated the importance of the middle class when she argued that "growth driven by and benefiting a middle class is more likely to be sustained—both economically, to the extent that the rent seeking and corruption associated with highly concentrated gains to growth are avoided, and politically, to the extent that conflict and horizontal inequalities between racial and ethnic groups are easier to manage..."

This is evident in the US where the lopsided distribution of income and wealth in favor of the affluent few distorts the policy mix. This is discussed extensively by Stiglitz (2012) and is related to the rent-seeking behavior mentioned above. Underlying this outcome is the divergence between policies that generate private rewards and policies that generate significant social returns. The political influence of the wealthy led to lower taxes and deregulation in the US, which created instability because the policy environment spawned a real estate bubble. Meanwhile, lower taxes and the ideological bias of the wealthy towards a smaller role for government led to lower public investment. Both economic instability and lower public investment have had an adverse impact on the poor and middle class.

Addressing inequality is also important for the sake of reducing inequality; in other words, for normative purposes. Following the Bergson-Samuelson social welfare function, the well-being of each individual counts positively but at a diminishing rate at the margin. This implies that all else being equal, it would be better to have a more equal distribution for a given mean.⁷

A more direct interpretation of this normative concern is related to the importance of relative income and relative deprivation. What matters is not just an individual's absolute income, but his income to relative to others (Stiglitz 2012). This concept was analyzed by Chen and Ravallion (2012) who explored possible measures of relative poverty. The threshold of relative poverty can vary depending if it is based on social effects—which translate to relative deprivation—or social norms or social determinants of welfare—which translate to social exclusion. Using a weakly relative class of measures of relative poverty, the authors find that while the number of absolutely poor has fallen since the 1990s, the number of relatively poor has changed little, and is higher in 2008 than in 1981.

Meanwhile, relative income is important for establishing fairness. In particular, it is important that workers sense that they are being fairly treated. As Stiglitz explains (page 103):

"While it is not always clear what is fair, and people's judgements of fairness can be biased by their self-interest, there is a growing sense that the present disparity in

_

⁶ As cited in ADB (2012), page 41.

⁷ Kanbur (2010), page 51.

wages is unfair. When executives argue that wages have to be reduced or that there have to be lay-offs in order for corporations to compete, but simultaneously increase their own pay, workers rightly consider that what is going on is unfair. That will affect both their effort today, their loyalty to the firm, their willingness to cooperate with others, and their willingness to invest in its future."

Rising inequality may therefore adversely affect labor productivity. This is another channel by which rising inequality can threaten long-run economic growth. Of course, a sense of unfairness can have more serious repercussions on social cohesion as gleaned from the Arab Spring and the change in the political landscape in Latin America.

Even if the empirical relationships are valid—the Kuznets curve and that between regional inequality policy and per capita income—there are still important considerations that compel policymakers to address inequality directly. One, there is no clear idea on how long it will take to reach the threshold income. This brings up the issue of inter-temporal comparison of welfare.

Two, interventions to minimize the trade-offs can still deal directly with inequality especially if it leads to underinvestment in human capital. The so-called modern perspective on the relationship between inequality and economic development focuses on credit market imperfections (Galor 2009). The most important outcome is that "in a world in which families have little or no wealth, and in which only limited educational opportunity is provided by the government, there is underinvestment in human capital." Poor families generally do not have access to credit that will help pay for the education of their children.

III. Causes of Rising Inequality

In many developing countries, some factors that cause inequality to rise and persist are historical and cultural in nature. These are structural factors that spawn gender, racial, and ethnic bias. Meanwhile, societies that are semi-feudal or are characterized as oligarchies constrain the equitable distribution of assets. The Philippines is a *de jure* democratic country but political and economic power is in the hands of a relative few and in many provinces political dynasties prevail. This is a primary example of a semi-feudal society where rent-seeking is prevalent.

In this paper, the more important consideration are factors that led to a sharp rise in inequality in East Asia during the past 20 years. China and Indonesia are the relevant examples. Structural factors are less important because they change slowly over time.

⁸ Stiglitz (2012), page 108.

Valid arguments that support policies to directly address rising inequality have been raised in the previous section. Crafting appropriate interventions requires understanding the causes of the rising inequality. The ADB (2012) report succinctly presents the major economic reasons underlying the rising inequality in Asia. The key concepts are presented below:⁹

"Technological progress, globalization, and market-oriented reform have been the key drivers of developing Asia's rapid growth in the last 2 decades—but they also had huge distributional consequences. Together, they have favored skilled rather than unskilled labor, capital rather than labor, and urban and coastal areas rather than rural and inland regions. These changes can explain many of the movements in inequality in many regional countries.

Technological change can impact on the distribution of income among different factors of production. If it favors skilled labor (more educated or more experienced) over unskilled labor by increasing its relative productivity, we could expect the skill premium—the ratio of skilled to unskilled wages—to go up, which would most likely increase income inequality. Technological change could also affect the distribution of income between labor and capital. If it is biased in favor of capital, it could increase inequality since capital incomes, in general, are less equally distributed and accrue to the rich more than to the poor.

In a similar fashion, globalization can affect income distribution. Trade integration, for example, could change relative demand for and hence relative wages of skilled and unskilled workers. It could also affect income distribution between capital and labor because capital and skills often work together due to their complementarity. Financial integration could broaden access to finance by the poor—but could also increase the risk of financial crises and hurt the poor more than the rich. Globalization can magnify the distributional impact of technological progress.

A large literature has emerged in recent years attempting to understand the impacts of trade integration, financial integration, and technological change on income distribution, though it has yet to provide a clear-cut answer. One complication is that there are several, closely linked, confounding factors.

Market-oriented reform is an important driver of growth, but can also have significant distributional consequences. Trade policy reform is often part of the driving forces of

⁹ The discussion is taken from ADB (2012), page 62 and page 74. Another useful reveiw is provided by Chusseau and Hellier (2012).

globalization. Labor market reforms can change the bargaining position of labor visà-vis capital owners, impacting on wage rates and income distribution between labor and capital. Economic transition from a command to a market economy can improve efficiency and make returns to assets more closely reflective of resource scarcity, which can affect income distribution among different productive assets in a significant way.

Technological change, globalization, and market-oriented reform— the main drivers of Asia's rapid economic growth—are the basic driving forces behind the rising inequality in Asia. Working together, these have significantly impacted on inequality through a number of channels, in particular:

Increasing skill premiums and returns to human capital. The emergence of vast new economic opportunities, unleashed by trade and financial integration, technological progress, and market-oriented reform, has increased returns to human capital and the skill premium, with individuals having higher educational attainment and skill endowment able to benefit more from the new opportunities. Our analysis shows that, in many countries, as high as 25–35% of the total income inequality can be explained by interperson differences in human capital and skill endowments.

Falling labor income shares. As in many countries in other parts of the world, technological progress appears to have favored capital over labor. The abundance of labor relative to capital, which depresses wage rates, is also a contributing factor to the declining labor income share in developing Asia. Since capital is less equally distributed, this has contributed to rising inequality.

Increasing spatial inequality. Some regions, especially urban and coastal areas, are better able to respond to the new opportunities because of their advantages in infrastructure and market access, as well as agglomeration economies from a self-perpetuating process of increasing concentration. The process of urbanization reinforces the inequality effects of agglomeration. Our analysis shows that in many Asian countries about 30–50% of income inequality is accounted for by spatial inequality due to uneven growth."

Economic factors can therefore explain why inequality is rising. However, inequality is the result of political forces as much as economic ones (Stiglitz 2012). With regard to political forces, this paper focuses on the role of government in addressing inequality of opportunity and in dealing with market failure, particularly the rent-seeking behavior of the private sector.

Inequality of opportunity is one of two major components of inequality, the other being inequality of outcome. The former is related to the resources one has available and the latter is related to the level of effort applied. Another way of putting it is "inequality of opportunity is the portion of inequality of outcome that can be attributed to differences in individual circumstances." The latter refers to features outside the control of an individual such as gender, race, ethnicity, or place of birth; and this also includes a child's parental characteristics such as the father's education or income.¹⁰

The government has an important role in ensuring greater equality of opportunity. It can do this by providing free public schooling, subsidized health care, adequate physical infrastructure, taxation on inheritance, and direct transfers to vulnerable and under-privileged groups. Rising inequality is therefore partly caused by government's deficiencies in this role. For example, if not enough resources for public schools are allocated, the imperfections in the credit market cannot not be overcome and the result will be underinvestment in human capital.

Government can correct for market failures—mainly through taxes and regulations—in order to bring private incentives and social returns into alignment. It sets the rules of the game, for example by enforcing competition laws that limit the amount of monopoly rents that can be earned by firms. Rent-seeking by the private sector usually leads to distorted government policies. Stiglitz (2012) cites the example of the resistance of the financial sector to subject trading of derivatives to regulation. Hence, there was a concerted move towards financial liberalization and deregulation, which to a great extent was a result of regulatory capture.

There is a bidirectional relationship between the quality of institutions and inequality. In Section II, it was described how inequality affects the policy mix. This occurs when leaders in key economic sectors—which include the affluent few—use their political influence to get people appointed to the regulatory agencies who are sympathetic to their perspectives. Hence, inequality in political power leads to regulatory capture. The latter then is an avenue for rent-seeking and subsequently an inequality in outcomes.

IV. Policy Implications

Policies to address rising inequality should then have the following objectives:

 Distribute the fruits of economic growth and development more equitably without sacrificing productivity gains;

¹⁰ ADB (2012), page39, which cites Roemer (1998).

- Make government interventions—largely through fiscal policy— more effective; and
- Strengthening institutions and governance.

These policies should be aimed at reducing the excesses of the wealthy, strengthening the middle class, and increasing opportunities for the poor.

A major hurdle for policy recommendations is to address the possibility that there is a trade-off between inequality and efficiency. In other words, as Kanbur (2010) phrases it, are equality-enhancing polices good for economic growth? This was partly answered in Section II which cited the adverse effects of inequality on sustainable economic growth. The channels are a hollowing out of the middle class, a less motivated workforce, and underinvestment in human capital. However, the question is directed more at the policy intervention itself. For example, populist measures aimed at redistributing wealth may create a disincentive for businessmen to invest. The Laffer curve postulated that increasing tax rates beyond a certain point will be counterproductive for raising tax revenue.

The ADB study identifies a set of policies that are intended to reduce inequality but need not necessarily lower economic productivity:¹¹

- Efficient fiscal policy. Measures include increasing spending on education and health, especially for the poor; developing better targeted social protection schemes, including conditional cash transfers that target income to the poorest but also incentivize the building of human capital; and greater revenue mobilization through broadening the tax base and improving tax administration, and switching spending from inefficient general subsidies to targeted transfers.
- Interventions to address lagging regions. Measures include improving regional connectivity; developing new growth poles in lagging regions; strengthening fiscal transfers for greater investment in human capital and better access to public services in lagging regions; and removing barriers to migration from poor to more prosperous areas.
- More employment-friendly growth. Policies include facilitating structural transformation and maintaining a balanced sectoral composition of growth between manufacturing, services, and agriculture; supporting the development of small and medium-sized enterprises; removing factor market distortions that favor capital over labor; strengthening labor market institutions; and introducing public employment schemes as a temporary bridge to address pockets of unemployment and underemployment.

Measures related to "efficient fiscal policy" are aimed primarily at ensuring equality of opportunity. The latter two categories—interventions to address lagging regions and encourage employment-

¹¹ ADB (2012), page 75.

friendly growth—are designed to distribute the benefits of economic growth more equitably. These are fleshed out in Section V in the context of regional production networks. Specific policies depend on causes of inequality and circumstances in the country. This is discussed in detail in the Appendix.

Addressing historical and cultural roots of inequality is a more complex issue. In many cases, there is direct conflict that is involved that makes it difficult to implement redistributive policies. Deeply entrenched interests also prevent structural reform.

In the case of the Philippines, the existence of a semi-feudal society has weakened institutions. The Philippines is an example of a country where "the exogenous introduction via colonial experience of political and economic institutions amid great and persistent social inequities and a parallel network of informal, personal, and kin-based institutions, clearly placed such institutions beyond the reach of the larger part of the population." As a result, the formal institutions have not been given the proper respect and became largely ineffective. Instead what became dominant almost by default were primordial institutions, such as the clan or family, or religious and ethnic affiliations, with their workings being superimposed upon the formal political process (De Dios 2008). Weak institutions and an oligarchic private sector are two sides of the same coin. A gridlock has evolved wherein stronger institutions are required to loosen the grip of the oligarchs but at the same time the influence of oligarchs has to be reduced in order to strengthen institutions.

Many studies overlook the fact that recommendations to strengthen and improve institutions do not readily flow from neoclassical economic analysis. A political economy framework must be adopted along with a variant of the new institutional economics. For example, De Dios (2008) emphasizes the need to nurture and reinforce existing groups and constituents that adhere strongly to democratic principles. Meanwhile, Nye (2011) outlines a framework for incorporating institutions in the reform process. For example, the oligarchy will support reforms only if a critical subset of the coalitions that form the oligarchy will see that the changes are in their best interests. "Ideally reforms are started where resistance is weakest and where changes become self-sustaining and hard to resist once under way."13

The 2008-2009 Philippine Human Development Report focuses on institutions in the Philippines.¹⁴ The discussion deals mainly with reforms that will allow the government to deliver better-quality public goods. The proposals contained in the PHDR aim to change institutions by (i) updating or improving the scope and content of formal rules; and (ii) realigning norms and beliefs so that compliance with formal rules is better effected.

¹² De Dios (2008), page 27.

¹³ Nye (2011), page 18.

¹⁴ Human Development Network (2009).

V. Regional Economic Integration and Inequality

The pattern of economic growth during the East Asian miracle of the 1960s and 1970s was different from the development experience of East Asia in subsequent years in terms of the behavior of income distribution. Both episodes were anchored on export-oriented economic growth. However, East Asia experienced rising inequality since the 1980s. This can be attributed primarily to economic growth that was largely driven by regional economic integration anchored on FDI and regional production networks. In contrast, Japan, Korea and Taiwan did not rely heavily on FDI. Widespread education was a key factor in promoting equality in these countries (Cypher and Dietz, 2009).

Regional economic integration in East Asia was preceded by a stage of industrial development in Japan, Korea, and Taiwan, characterized by the creation of dense industrial agglomerations. The sharp appreciation of the Japanese yen, rising wages and congestion in agglomerated areas, and declining trade and transport costs prompted the relocation of labor-intensive industries to lower-wage countries, initially in the larger ASEAN member countries and then, after economic liberalization, to China and Viet Nam. The outflow of foreign direct investment (FDI) led to the establishment of regional production networks. With a modest start in the electronics and clothing industries, multinational production networks have gradually evolved and spread into many industries such as sports footwear, automobiles, televisions and radio receivers, sewing machines, office equipment, power and machine tools, cameras and watches, and printing and publishing. Table 2 shows the rapid increase of FDI in East Asia.

Table 2: FDI Inward Stock (million US\$), ASEAN and China

| | FDI inwar | FDI inward stock (million US\$) | | | | | | | | |
|-------------|-----------|---------------------------------|---------|---------|---------|--|--|--|--|--|
| | 1990 | 2000 | 2009 | 2010 | 2011 | | | | | |
| Indonesia | 8,732 | 25,060 | 108,795 | 154,158 | 173,064 | | | | | |
| Malaysia | 10,318 | 52,747 | 78,995 | 101,510 | 114,555 | | | | | |
| Philippines | 4,528 | 18,156 | 22,931 | 26,319 | 27,581 | | | | | |
| Singapore | 30,468 | 110,570 | 393,876 | 461,417 | 518,625 | | | | | |
| Thailand | 8,242 | 29,915 | 106,154 | 137,191 | 139,735 | | | | | |
| Viet Nam | 1,650 | 20,596 | 57,348 | 65,348 | 72,778 | | | | | |
| China | 20,691 | 193,348 | 473,083 | 587,817 | 711,802 | | | | | |

Source: UNCTAD, FDI/TNC database (www.unctad.org/fdistatistics), accessed on 20 September 2012

NEG models, as described in Section II, readily explain the pattern of income distribution in Southeast Asia and China. The inflow of FDI created imbalances within the recipient country. Economic and productive forces that coalesce in areas where foreign firms decide to locate skewed

income distribution and caused some peripheral areas to be neglected. In other words, because of agglomeration economies, there exist in the recipient countries some small areas of intense economic concentration driving national economic growth, which has caused income gaps to widen. The inequality in opportunities is by no means an accident, just as it is not a coincidence that production concentrates in big cities and opulent countries. The infrastructure and amenities in these areas like roads, telecommunications, and access to skilled labor attract trade and investments from abroad (Hamaguchi and Zhao, 2011).

In theory, foreign investment should allow governments to pursue equality-promoting policies. The modern perspective on the relationship between inequality and economic development also argues that physical capital accumulation is more important in the short-run while human capital accumulation becomes the prime engine of economic growth in the long-run (Galor, 2009). Hence inequality should be tolerated in the short-term. However, the presence of FDI reduces the role of inequality in stimulating investment. The inflow of FDI should therefore provide leverage for the government to allocate more resources to human resource development.

NEG models explain why deepening regional economic integration and narrowing of development gaps between countries can occur simultaneously. The essence of the theoretical framework is the need to reduce the costs of fragmentation, namely service link costs and network set-up costs. The former are the recurring costs to link fragmented production blocks, and the latter are one-time costs to establish new production blocks in production networks.

Firms in developing countries can participate in regional production and distribution networks because of the disparities in factor prices. In this context, development gaps can be transformed into a source of economic dynamism. A prerequisite is for service link and network set-up costs can be reduced. One argument is that a policy package that contains elements of liberalization and facilitation of trade in goods and services and investment will be sufficient to meet this pre-requisite. The conclusion therefore is that it is possible to pursue deepening economic integration and narrowing development gaps at the same time. What is proposed is as follows:¹⁵

"At the early stage of development, prime concerns are how to attract the initial wave of production blocks by utilizing dispersion forces and how to participate in production networks to be able to utilize their location advantages, e.g. abundant unskilled labor. A country at this stage does not have to immediately improve the overall investment environment. Rather, a minimal set of FDI facilitation, infrastructure services, and convenient service link arrangements should be provided at a specific industrial estate or a special economic zone."

¹⁵ Soesastro (2008), page 21.

The agglomeration-dispersion framework can explain why deepening trade integration is associated with income convergence in East Asia (ADB 2012; Hamaguchi and Zhao 2011). However, more crucial to policymakers is channelling the benefits of regional production networks to narrowing within-country inequality. This paper considers two main areas for policy intervention: improving physical infrastructure and connectivity, and enhancing the role of SMEs. These are two of the 10 priority measures recommended by ERIA (2012) to ensure the successful establishment of the ASEAN Economic Community (AEC).

Regional infrastructure development in East Asia has improved tremendously in the past 20 years. Increasing regional connectivity will increase ability of firms in developing countries to participate in regional production networks. The specific assessment of ERIA is as follows:¹⁶

"Efficient logistics and distribution services are a source of competitiveness for manufacturing, agriculture and natural resource based sectors. It has significant implications to equitable development by making the rural areas well-connected to ASEAN markets and beyond. An efficient, secure and integrated transport network in the ASEAN is an important underpinning for AEC's agenda toward a single market and production base in the region.

In view of the critical importance of transport facilitation and cooperation measures to ASEAN connectivity, single market and production base goal, and competitiveness, the recommendations on the Way forward include the redoubling of ASEAN Member States' efforts to finalize Protocols 2 and to 'ratify' Protocol 7 (seven AMSs have registered concurrence on Protocol 7) of the ASEAN Framework Agreement on Facilitation of Goods in Transit (AFAFGIT) with further flexibility, accelerate the ratification process (including air transport agreements) in a few AMSs, and necessary domestic reforms toward the full operationalization of the transport facilitation agreements. In addition, there is a need to support concerned AMSs to raise necessary funds, by utilizing the ASEAN Infrastructure Fund (AIF) or sharing experiences on effective scheme of Public–private Partnership (PPP), for critical segments of the ASEAN Highway Network and the Singapore-Kunming Rail Link."

Improved physical infrastructure can also facilitate the agglomeration process and reduce within country inequality at the same time. Poor infrastructure may be constraining the development of industrial agglomerations that are part of the regional production networks. In this situation, priority should be given to infrastructure investment in these regions and the population migration from the

¹⁶ ERIA (2012), pages 28-30.

poor regions should be encouraged. It may be even counterproductive to encourage industries to move to backward regions (Hamaguchi and Zhao 2011). In other words, the benefits of agglomeration must be maximized and, in the process, this will increase the incomes of migrants from the peripheral areas.

Meanwhile, Kuroiwa (2013) examines the impact of trade liberalization on various countries using the NEG framework. Appropriate policies to reduce inequality depend on whether frontier regions are located in the metropolitan area or are located in the border. Agglomeration effects are different in each area and may also differ for each economy. Hence in some cases the government should prioritize infrastructure investment in the metropolitan area and other areas with heavy concentration of economic activity (e.g. the case of China) and in some cases the government should advocate for a more equitable distribution of resources for infrastructure development (e.g. the case of Viet Nam).

Participation of SMEs in regional production networks must be encouraged. SMEs have a larger impact on employment than large firms. The studies of ERIA (2012), Narjoko (2012), and Wignaraja (2012) provide analysis and recommendations on how this can be accomplished. The major constraints faced by SMEs and policy recommendations emanating from econometric results are described as follows:¹⁷

"Implicit in most of the above theories is the notion that SMEs are at a disadvantage in participation in production networks compared with large firms. SMEs face, to a higher extent than large firms, resource constraints (in terms of finance, information, management capacity, and technological capability). In addition, SMEs suffer disproportionately from external barriers like market imperfections and regulations. Accordingly, the probability of SMEs joining production networks (as direct exporters, indirect exporters, or overseas investors) is lower than that of large firms. Furthermore, justification exists for public policies to support the entry of SMEs in production networks. In the main, such support should be geared to an enabling environment that opens access to markets, reduces bureaucratic impediments against SMEs, and provides appropriate SME institutional support services (e.g., technological, marketing, and financial support).

"Our research suggests that large firms are the leading players in production networks in ASEAN economies in the late 2000s while SMEs are relatively minor. Nonetheless, the available information also hints at a modest increase in the participation of SMEs in ASEAN economies between the late-1990s and the late-2000s as measured by the share of SME exports. More developed ASEAN economies like Malaysia and Thailand, which are more established in production networks, have higher SME

¹⁷ Wignaraja (2012), pages 5-6, page 22.

export shares than other ASEAN economies. The outcome of the econometric exercise suggests that size, foreign ownership, educated workers, experienced CEOs, technological capabilities, and access to commercial bank credit all positively affect the probability of SME participation in production networks. By contrast, age has a negative relationship.

The exploration of policy influences on SME business activity provides additional insights. A trust deficit seems to hamper the requisite intra-firm cooperation needed for effective SME participation in production networks. Supply-side factors—like lack of access to finance, high electricity costs, variable quality of transport systems, and inadequately educated workers—are an additional hindrance to SMEs. On the policy and incentive side, behind-the-border issues like high corporate tax rates as well as economic uncertainty also play their part. Finally, the limited evidence from Malaysia and Thailand suggests that the affordability and quality of business support services are an issue. Tackling these constraints at firm and country level would help to unleash the full potential of SMEs as players in production networks in the future."

The specific recommendations of ERIA are as follows: 18

- Prioritize the implementation of measures in the Strategic Plan by focusing on the setting up and strengthening of technology incubators, establishment of one-stop SME service center, and strengthening of SME financial facility by 2015.
- Intensify the initiatives to encourage business matching for SMEs, with multinationals as well as with other well-performing SMEs within the AMSs, the region, and with SMEs in East Asia.
- Promote SME clusters, networks, and alliances.
- Establish the ASEAN SME Policy Index by 2013 to ensure policy coherence between the regional initiatives and national SME policies.

The SME Policy Index essentially assesses the quality and level of implementation of policies in support of SMEs, by quantifying and comparing some qualitative policy features.

Meanwhile, Narjoko (2012) cites access to finance as a major constraint both for development of SMEs and their participation in regional production networks. In particular financial access has a significant impact on SMEs' innovation capability and participation in export market. He proposes several policy reforms including the establishment of industry organizations for SMEs that will represent the interests of members and provide market information and capacity building; and

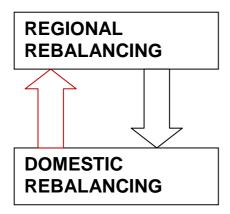
¹⁸ ERIA (2012), pages 61-62.

introducing credit guarantee schemes subject to rigorous and viable business plans, and a reliable credit rating and information system.

Increasing physical connectivity and enhancing the role of SMEs will be the pillars of the strategy to rebalance economic growth in East Asia. It should be noted that rebalancing will mean different things for different economies. For example, in China, there is a need to increase the share of consumption expenditures. Meanwhile, the investment/GDP ratio in the Philippines is relatively low and is one of the major constraints to economic growth.

One approach is to link domestic rebalancing to rebalancing at the regional level. The framework is shown in Figure 1.

Figure 1: Linking Regional and Domestic Rebalancing



In this context, Asia's outward-oriented development model does not need to be overhauled. What will be required is adjustment in net exports and some shift toward production for Asian demand. In other words, the main thrust of regional rebalancing should be an increase in intra-regional trade and investment among East Asian economies but with more of the final exports going to economies in the region instead of the US and Western Europe.

Rebalancing will likely reduce inequality since there will be a shift from external demand to internal demand as the main driver of economic growth. This will be true in countries where consumption expenditure will be given emphasis rather than exports. A strong middle class is required to support consumption spending.

If the region will rely less on the US and Western Europe, the type of goods and services produced will change. There will be more "wage goods" produced rather than "luxury goods" thereby benefiting the middle and lower income classes.

References

- Asian Development Bank (2012): "Confronting rising inequality in Asia." Part 2 of Asian Development Outlook 2012: Confronting Rising Inequality in Asia. Mandaluyong City, Philippines: Asian Development Bank.
- Berg, A. and J. Ostry (2011): "Inequality and Unsustainable Growth: Two Sides of the Same Coin?" IMF Staff Discussion Note SDN 11/08. Washington, DC: International Monetary Fund.
- Bhaskaran, M., H. S. Chee, , D. Low, T. K. Song, S. Vadaketh, and Y. L. Keong (2012): "Background Paper: Inequality and the Need for a New Social Impact." National University of Singapore: http://www.spp.nus.edu.sg/ips/docs/events/p2012/SP2012_Bkgd%20Pa.pdf (Accessed on January 22, 2013)
- Birdsall, N. (2010): "The (Indispensable) Middle Class in Developing Countries." Chapter 3 of R. Kanbur and M. Spence (eds.) *Equity and Growth in a Globalizing Worl*d. Washington D.C.: The World Bank.
- Castañeda, J. (2006): "Latin America's Turn to the Left." Foreign Affairs 85, 3 (May/June).
- Chen, S. and M. Ravallion (2012): "More Relatively-Poor People in a Less Absolutely-Poor World," World Bank Policy Research Working Paper 6114 (Washington).
- Chusseau, N., & J. Hellier (2012). "Inequality in emerging countries." Society for the Study of Economic Inequality Working Paper 2012-256. http://www.ecineq.org/milano/WP/ECINEQ2012-256.pdf (Accessed on January 30, 2013)
- Cypher, J. M. and J. L. Dietz (2009): *The Process of Economic Development* (3rd Edition). New York: Routledge.
- De Dios, E. S. (2008): "Institutional Constraints on Philippine Growth". UP School of Economics Discussion Paper 0806 (July). Quezon City, Philippines.
- Economic Research Institute for ASEAN and East Asia (2012): "Mid-Term Review of the Implementation of AEC Blueprint: Executive Summary." October. http://www.eria.org/Mid-Term%20Review%20of%20the%20Implementation%20of%20AEC%20Blue%20Print-Executive%20Summary.pdf (Accessed on January 30, 2013)
- Hamaguchi, N. and W. Zhao (2011): "Economic integration and regional disparities in East Asia." Chapter 15 in M. Fujita, I. Kuroiwa, and S. Kumagai (eds.) *The Economics of East Asian Integration: A Comprehensive Introduction to Regional Issues*. Northhampton, Massachusetts: Edward Elgar Publishing, Inc.

- Fujita, M., P. Krugman, and A. Venables (1999): The *Spatial Economy: Cities, Regions, and International Trade*. Cambridge, MA: MIT Press.
- Galor, O. (2009): "Inequality and Economic Development: An Overview." http://www.brown.edu/Departments/Economics/Papers/2009/2009-3_paper.pdf. (Accessed on January 27, 2013)
- Human Development Network (2009): *Philippine Human Development Report 2008/2009: Institutions, Politics and Human Development.* Manila: HDN.
- Kaldor, N. (1955): "Alternative Theories of Distribution." Review of Economic Studies, 23 (2).
- Kanbur R. (2010): "Globalization, Growth, and Distribution: Framing the Questions." Chapter 3 of R. Kanbur and M. Spence (eds.) *Equity and Growth in a Globalizing Worl*d. Washington D.C.: The World Bank.
- Kuroiwa, I. (2013): "Economic Integration and Regional Disparities in East Asia." Power point presented at the workshop on 'Addressing Inequality in East Asia through Regional Economic Integration' organized by the IDE-JETRO Bangkok Research Center, February 22.
- Magrini, S. (2004): "Regional (Di) Convergence" in J. V. Henderson and J. Thisse (eds.) *Handbook* of *Regional and Urban Economics*, *Volume 4*. Amsterdam: Elsevier.
- Narjoko, D. (2012): "SMEs in ASEAN Economic Community: Promoting Participation in Regional Production Networks for Inclusive Growth." Paper presented at the Forum on Regional Economic Integration and Inclusive Growth, Manila, Philippine Institute for Development Studies, 17 September.
- Nye, J. V. C. (2011): "Taking Institutions Seriously: Rethinking the Political Economy of Development in the Philippines." *Asian Development Review* 28, 1, 1-21.
- OECD (2011): An Overview of Growing Income Inequalities in OECD Countries: Main Findings http://www.oecd.org/els/socialpoliciesanddata/49499779.pdf_(Accessed on January 30, 2013)
- Reyes, C. M., A. D. Tabuga, C. D. Mina, R. D. Asis, M. B. G. Datu (2013): "Dynamics of Poverty in the Philippines: Distinguishing the Chronic from the Transient Poor." Philippine Institute for Development Studies Discussion Paper NO. 2011-31.
- Roemer, J. (1998): Equality of Opportunity. Cambridge, Massachusetts: Harvard University Press.
- Soesastro, H. (ed). 2008. Developing a Roadmap toward East Asian Economic Integration. *ERIA* Research Project Report 2007 No. 1-1.
- Stiglitz, J. E. (2012): The Price of Inequality. New York: W. W. Norton and Company, Inc.
- Wignaraja, G. (2012): "Emerging Small and Medium Enterprises in Production Networks: Firm-level Analysis of Five ASEAN Economies." Asian Development Bank Institute Working Paper Series 361 (June).
- Williamson, J. G. (1965): "Regional Inequality and the process of national development." *Economic Development and Cultural Change*, 13.

Appendix: Inequality in Selected Countries

Josef T. Yap and Winona Rei R. Bolislis

The causes of rising inequality can be classified as: 1) structural, which include historical and cultural factors that spawn ethnic, racial, and gender bias; 2) economic, which pertain to technological progress, globalization, and market-oriented reform; and 3) political, which deals mainly with government's inability to ensure equality of opportunity and the quality of institutions. Weak institutions lead to regulatory capture and pervasive rent-seeking. The Appendix looks at the more prominent factors most of which are country-specific. Policy interventions are required to reduce inequality because of its possible adverse impact on long-term economic growth and social cohesion. However, country-specific circumstances must be taken into account because for policy interventions, one size does not fit all.

The last section of the Appendix discusses the role of the manufacturing sector in the Philippines. The inability of the Philippine firms to participate more extensively in regional production networks was a contributing factor to higher poverty incidence compared with other East Asian countries.

Structural Factors

There still seems to be an existing gender gap in many Asian countries which is known to be caused by a bias in intra-household resource allocation and employment in the labor market. In Malaysia and Viet Nam, education is known to be more income inelastic for boys than girls. Similarly, some provinces in the People's Republic of China spend less on medical and educational benefits for girls in poor households living in agricultural areas. Besides cultural and social factors, economic hardships and capabilities are sources of gender inequalities such that they dictate resource allocation between males and females within a household—favoring skilled and educated individuals (Niimi, 2009).

Gender inequality in the labor market does not only result in the inefficient use of resources and slower economic growth, but also has repercussions on the power relationship between men and women within the household.¹⁹ Women are often restricted to enter the labor market due to limited educational attainment, lower wage, and the incompatibility of labor market participation with their childbearing role as well as the preexisting traditional division of labor (Nimi, 2009). Despite progress within the years 1989-2009, Viet Nam is seen as an example in which there continues to be lack of opportunities for women to occupy a position or to contribute economically (Belanger, et al. 2012).

¹⁹ Nimi (2009), page 25.

The strong preference to sons in China, as proven in the prevalence of men over women brought about by differential care after birth and sex-selective abortion, has been deemed as one of the causes to the preexisting gender inequality in the country (Niimi, 2009). A study made on China also indicates how there is less support on health and education on women in poor, rural, and agriculturally-dependent households.

Meanwhile, beliefs and traditions predisposed to Confucianism are the probable cause of the high discrimination against women in Viet Nam (Niimi, 2009). A large degree of difference with regard to gender varies across northern and southern regions due to the difference in socio-economic policies under separate governments during the years 1954 to 1957. The north, adopting socialist policies, has discouraged Confucian-based practices both within the household and the labor force while the south was exposed to Western information and practices which are still held at present (Teerawichitchainan, et al. 2008). Furthermore, a large proportion of the poor in Viet Nam are part of ethnic minorities (Kang & Imai, 2010). Geographic disparities are prevalent between the majority (Kinh Vietnamese and Chinese) and minority (Khmer, Central Highlands, and Northern Upland minorities) groups. The minorities occupy "less productive areas" which are often located in mountainous or remote sections that have limited access to infrastructure or social service facilities (Kang & Imai, 2010, page 3).

Van de Walle and Gunewardena (2000) and Kang and Imai (2010) discuss how equal access to infrastructure and a fair distribution of assets (such as land) can lead to poverty reduction and a decrease in ethnic inequality. However, it is also necessary that the policies intended for these ethnic minorities should be specific to their socio-economic as well as geographic needs.

Land is a primary determinant for income distribution (Molini & Wan, 2008). Inequality in terms of land distribution amidst a commodity boom in Viet Nam has been the root of several protests in the past and it remains to be an issue within the country. Customary land rights and traditional agricultural practices that have been abandoned during the Vietnam War are slowly being revived as ethnic minorities continue to resettle and migrate. These reasons are known to contribute to the worsening ethnic marginalization within the country (Benjamin, et al. 2010). The problem primarily lies in the lack of land that is available for distribution and the process in which these lands are to be distributed (Molini & Wan, 2008).

Malaysia and Indonesia find affinity in eradicating ethnic inequality. In order to break ethnic division whilst developing state-owned enterprises, Malaysia enforced a foreign and local capital reform agenda and adopted an emerging "new international division of labor" through imposing the New Economic Policy. This reinforced institutional structures that permitted state-led growth allowed for

the use of state revenues for public projects to be geared towards poverty reduction. Rural development has also been seen as a vital solution in achieving ethnic equity (Saari, et al. 2010).

Structural change and economic growth within the years 1970-1990 led to the narrowing of income inequalities between ethnic groups in Malaysia. If the income of the income of the Malay is set at 100, the index for the income of the Chinese decreased from 229 to 174, and of the Indian from 177 to 129. Conversely, rapid economic growth in the following years did not necessarily improve income distribution. In 2002, the per capita income of the Chinese was pegged at 180 while the Indians and Malays had a 128 and 100 per capita income respectively (Saari, et al 2010).

Economic Factors

A study mentioned by Wei and Liefner (2011) indicate that the distribution of foreign direct investments (FDI) are often in favor of core and emerging cities or regions such as Shanghai and areas in the Yangtze River Delta creating a considerable disparity and competition between traditional and emerging centers. There is, as indicated by to Wei (2007) via Wei and Liefner (2011) an existent regional inequality; however, there are also multiple ways to achieve regional development.

There are different models in achieving regional development which are namely: the Wenzhou model directed towards "institutional change, technological upgrading, industrial diversification and spatial restructuring" (Wei & Liefner, 2011: 104); the Sunan model which aims to develop local enterprises through drawing foreign direct investments under the guidance of the local state; and others aimed at improving innovation and "moving beyond the divide between new regionalism and global production networks". Accordingly, "research on industrial clusters has emphasized the role of the state and globalization in cluster development and the dynamics of industrial clusters in China" (Wei & Liefner, 2011: 104).

In the effort to reduce discrimination, Viet Nam abolished the centrally determined wage system and opted to reward employees based on productivity (Niimi, 2009). Poverty reduction is seen as a suggestion in reducing inequality. However, it is noted that these program should not only be targeted to poor areas with a large number of minority groups but it must be specific to the needs and situations of these individuals. Moreover, it is also necessary to improve social services and physical infrastructures in these areas in order to ensure that these ethnic minorities are not disadvantaged and further marginalized (Van de Walle & Gunewardena, 2000).

Meanwhile, the decline in inequality in Thailand as shown in Table 1 does not necessarily mean an improvement in the welfare of the lower income classes. The decline is governed primarily by the

fortunes of the upper income class (Jitsuchon, 2013). In addition, after controlling for spatial price differences, real income figures indicate that income inequality remains at a relatively highl level (Rueanthip, 2012).

The Case of the Philippines

The primary beneficiary of the expansion of regional production networks has been the domestic manufacturing sector. The economic transformation can be observed from the increase in the share of value added from the manufacturing sector to total GDP for Indonesia, Malaysia, and Thailand between 1993 and 2009 (Table A.1). If 1980 is used as a base year for comparison, the transformation becomes more remarkable for Indonesia. In 1980, the share of value added in manufacturing for Indonesia was only 13 percent. At that time, the Philippines already achieved a share of 27 percent.

This study will not present a detailed explanation for the stagnation of the Philippine manufacturing sector. The reader can refer to other studies on this subject (Hill and Balisacan, 2003; Yap 2009). However, the major factors are as follows:

- As shown in Table 2, the Philippines lagged behind other Southeast Asian countries in terms of attracting FDI;
- The investment rate in the Philippines has been historically lower than that of major East Asian economies;
- The low investment rate is partly due to low public infrastructure expenditure. For example, between 2000 and 2010 public spending of Thailand and Malaysia on infrastructure averaged 8-10 percent while this was only 2-4 percent in the case of the Philippines (IMF, 2010); and
- The peso appreciated in real terms between 1987 and 1997 while the currencies of Indonesia, Malaysia, and Thailand depreciated. This was at the time that Japanese FDI to Southeast Asia surged.

This section explains how the stagnation in the manufacturing sector of the Philippines has contributed to a higher poverty incidence compared with its neighboring countries (Table A.2). This would also explain why regional economic integration did not foster inclusiveness in the Philippines.

Data from the Family Income and Expenditure Survey show that families whose household head has a lower educational attainment have a higher incidence of poverty (Table A.3). For example, in 2009, the poverty incidence of families whose household head only completed an elementary education is 34.1 percent. For families whose household head completed high school, the poverty incidence falls to 16.6 percent. Meanwhile, the poverty incidence for those who completed college is a mere 1.7 percent.

The next strand of the argument is that the education attainment of the workforce in the manufacturing sector is lower than the education attainment of the workforce in the services sector. This can be observed in Figure A.1 and Figure A.2, which show the frequency distribution of education attainment in 2001 and 2010 respectively.

The services sector employs more college graduates while the manufacturing sector employs more high school graduates. Data for 2001 and 2010 are presented to address the possibility that the services sector relied more on college graduates because of the surge in opportunities from the Business Process Outsourcing (BPO) sector. The pattern for both years is similar.

The next strand in the argument is that because the manufacturing sector has higher labor productivity, there would be more high productivity jobs in this sector. In other words, with the same education attainment, a typical worker would find a higher paying job in the manufacturing sector compared with either the agriculture or services sectors. Indeed data show that the manufacturing sector on average has five times labor productivity than the agriculture sector and 2.5 times the labor productivity of the services sector (Table A.4). This is supplemented by data showing that on average the manufacturing sector pays out higher wages (Table A.5). For example, the average wage rate in 2010 for the group composed of high school graduates and those with a high school education is PhP264.60. For the same educational attainment, the average wage rate is PhP209.40 in the services sector.

The main conclusion that is derived from this analysis is that a more dynamic manufacturing sector would have provided more higher-paying jobs to the less-educated workforce, thereby making poverty reduction faster. It is of course recognized that there are other reasons for non-inclusiveness and poverty in the Philippines, e.g. poor physical infrastructure, inequitable access to health and education, lagging performance of small and medium enterprises, and weak institutions.

The Philippines presents a case where the adjustment process that comes with increased economic integration and globalization induced socially undesirable outcomes (Intal et al. 2010). While the Philippines may have been successful in significantly changing its trade structure and latching on to regional production networks—being the region's major supplier of technology-intensive semiconductors— the country's manufacturing sector stagnated and failed to generate needed growth and employment for the economy. The malaise in the manufacturing sector meant less high productivity employment opportunities and lower wages for workers without tertiary education. This could partly explain why improvement in the poverty situation has lagged that of many East Asian countries.

References

- Balisacan, A. M. and H. Hill (eds.) (2003): *The Philippine Economy: Development, Policies and Challenges*. Quezon City: Ateneo de Manila University Press
- Belanger, D., Nguyen, T. N., & and Nguyen, T. T. (2012): Closing the Gender Gap in Vietnam: An Analysis based on the Vietnam Censuses: 1989, 1999, and 2009. L'Observatoire démographique et statistique de l'espace francophone: http://www.odsef.fss.ulaval.ca/Upload/odsef_english_version.pdf (Accessed on October 18, 2012)
- Benjamin, D., Brandt, L., McCaig, B., Hoa, N. L., & Thinh, N. T. (2010): Assessing the Impact of Land Redistribution in the Central Highlands. Report Prepared for the World Bank.
- Intal, P.S. Jr, M.R. Borromeo and G. Largoza (2010): Globalization, Adjustment and the Challenge of Inclusive Growth: Boosting Inclusive Growth and Industrial Upgrading in Indonesia, the Philippines, and Vietnam. Manila: De La Salle University and Angelo King Institute for Business and Economic Research and Development.
- Jitsuchon, S. (2013): "Inequality and Inclusive Growth in East Asia: Perspective from Thailand." Power point presented at the workshop on 'Addressing Inequality in East Asia through Regional Economic Integration' organized by the IDE-JETRO Bangkok Research Center, February 22.
- Khalid, M. A. (2011): Household Wealth in Malaysia: Composition and Inequality among Ethnic Groups. Universiti Kebangsaan Malaysia: http://www.ukm.my/fep/jem/pdf/2011-45/jeko_45-8.pdf (Accessed on October 18, 2012)
- Molini, V., & Wan, G. (2008): Discovering sources of inequality in transition economies: a case study of rural Vietnam. Springerprofessional.de: http://cms.springerprofessional.de/journals/JOU=10644/VOL=2008.41/ISU=1/ART=9042/Bo dyRef/PDF/10644_2008_Article_9042.pdf (Accessed on October 18, 2012)
- Niimi, Y. (2009, December): Gender Equality and Inclusive Growth in Developing Asia. Asian Development Bank: http://www.adb.org/sites/default/files/pub/2009/Economics-WP186.pdf (Accessed on October 18, 2012)
- Rueanthip, K. (2012): "The Urban Rural Income Inequality in Thailand: 1996-2011." The Economic Science 60, 2, pages 25-43.
- Saari, Y. M., Dietzenbacher, E., & and Los, B. (2010): An Analysis of Income Distribution across Ethnic Groups in Malaysia: Results for a New Social Accounting Matrix. University of Groningen: http://www.rug.nl/staff/b.los/saaridietzlos_p1.pdf (Accessed on October 18, 2012)
- Teik, K. B. (2004): Managing Ethnic Relations in Post-Crisis Malaysia and Indonesia: Lessons from the New Economic Policy? United Nations Research Institute for Social Development: http://www.unrisd.org/80256B3C005BCCF9/httpNetITFramePDF?ReadForm&parentunid=2 2E1E0E487E13A1F80256B6D005786B7&parentdoctype=paper&netitpath=80256B3C005B

- CCF9/(httpAuxPages)/22E1E0E487E13A1F80256B6D005786B7/\$file/khoo.pdf (Accessed on October 18, 2012)
- Van de Walle, D., & Gunewardena, D. (2000): "Sources of Ethnic Inequality." World Bank: http://siteresources.worldbank.org/INTDECINEQ/Resources/dominique.pdf (Accessed on October 9, 2012)
- Yap, J. T. (2009): Policy Coherence and Critical Development Constraints in the Philippines. Paper prepared for the ILO Policy Coherence Initiative on Growth, Investment and Employment, Makati City, Philippines (February).

Table A.1: Indicators of industrial performance (1993, 2005, 2009)

| Economy | Share GDP | of M | VA in | Export | of Manu s in andise Ex | total | Share of Medium- and Hightech Value Added in total Manufacturing | | Share of medium- and high tech Exports in Manufactured exports (Percentage) | | Total Exports (in million USD) 1/ | | Exports-to-GDP Ratio | | | | |
|-------------|--------------|------|-------|--------|------------------------------|-------|--|------|--|------|-----------------------------------|------|----------------------|-----------|-------|-------|-------|
| | 1993 | 2005 | 2009 | 1993 | 2005 | 2009 | 1993 | 2005 | 2009 | 1993 | 2005 | 2009 | 2005 | 2009 | 1993 | 2005 | 2009 |
| China | 31.8 | 34.1 | 35.7 | 90.2 | 95.0 | 96.3 | 37.2 | 41.6 | 40.7 | 28.5 | 57.7 | 59.8 | 762,648 | 1,203,420 | 19.6 | 37.1 | 26.7 |
| Hongkong | 7.9 | 73.2 | 2.3 | 98.4 | 96.4 | 93.2 | 32.3 | 30.2 | 28.8 | 43.6 | 65.4 | 70.4 | 289,628 | 318,751 | 135.3 | 198.7 | 195.1 |
| India | 14.7 | 14.1 | 13.7 | 85.5 | 87.8 | 88.2 | 41.8 | 39.1 | 34.1 | 16.7 | 22.6 | 28.9 | 98,212 | 165,186 | 9.7 | 19.3 | 20.1 |
| Indonesia | 22.6 | 28.1 | 27.1 | 66.7 | 64.4 | 61.9 | 25.0 | 33.0 | 32.7 | 14.9 | 33.2 | 30.6 | 85,660 | 116,510 | 26.8 | 34.1 | 24.2 |
| Japan | 23.2 | 22.1 | 20.7 | 98.6 | 98.2 | 96.7 | 52.5 | 53.9 | 54.6 | 84.6 | 82.3 | 78.7 | 595,138 | 581,579 | 9.1 | 14.3 | 12.7 |
| Korea | 23.7 | 28.9 | 29.4 | 98.4 | 97.7 | 96.8 | 46.7 | 54.3 | 55.1 | 54.8 | 75.3 | 75.8 | 285,484 | 373,207 | 26.5 | 39.3 | 49.7 |
| Malaysia | 25.5 | 32.4 | 27.9 | 85.0 | 86.4 | 85.1 | 51.6 | 47.4 | 46.1 | 62.9 | 72.3 | 64.5 | 140,980 | 157,337 | 78.9 | 117.5 | 96.4 |
| Philippines | 22.4 | 22.1 | 21.1 | 61.3 | 95.6 | 93.0 | 30.7 | 38.9 | 45.3 | 39.4 | 81.5 | 79.6 | 41,224 | 39,530 | 31.4 | 46.1 | 32.2 |
| Singapore | 22.5 | 26.0 | 23.8 | 96.0 | 97.5 | 96.7 | 67.0 | 77.0 | 75.0 | 70.5 | 72.8 | 69.3 | 229,708 | 270,998 | 162.0 | 229.7 | 224.8 |
| Thailand | 29.0 | 35.9 | 37.4 | 91.3 | 88.3 | 83.7 | 21.4 | 42.0 | 46.2 | 38.1 | 61.9 | 59.6 | 110,160 | 151,896 | 38.0 | 73.6 | 68.4 |

Source: UNIDO: Industrial Development Report 2011; ^{1/} ADB Key Indicators for Asia and the Pacific 2012; ^{2/} World Bank's World Development Indicators accessed on 21 September 2012

Table A.2 Poverty and Inequality in East Asia

| | Population in Poverty (in percent) ^{1/} | Proportion of Population Below | Gini Coefficient ^{2/} |
|-------------|--|-----------------------------------|--------------------------------|
| China | 42.8 (2008) | 15.9 (2005) | 0.415 (2005) |
| Indonesia | 14.2 (2009) | 18.7 (2009) | 0.368 (2009) |
| Malaysia | 3.6 (2007) | $2.0(2009)^{3/}$ | 0.462 (2009) |
| Philippines | 26.5 (2009) ^{4/} | 22.6 (2006) | 0.448 (2009)4/ |
| Thailand | 8.5 (2008) | 10.8 (2009) | 0.536 (2009) |
| Viet Nam | 13.5 (2008) | 13.1 (2008) | 0.376 (2008) |

Sources/Notes:

Table A.3: Poverty incidence of families by highest educational attainment of the household head

| HH Educational Attainment | Poverty Incidence | | | | | |
|-----------------------------|-------------------|------|------|--|--|--|
| IIII Educational Attainment | 2003 | 2006 | 2009 | | | |
| Poverty Incidence | 20.0 | 26.4 | 26.5 | | | |
| No Grade Completed | 44.4 | 56.1 | 62.4 | | | |
| Elementary Undergraduate | 36.8 | 44.6 | 46.6 | | | |
| Elementary Graduate | 25.4 | 36.0 | 34.1 | | | |
| High School Undergraduate | 20.7 | 28.3 | 30.3 | | | |
| High School Graduate | 11.1 | 16.5 | 16.6 | | | |
| College Undergraduate | 4.5 | 6.9 | 7.5 | | | |
| At least College Graduate | 1.0 | 1.2 | 1.7 | | | |
| Post Graduate | 0.8 | 0.0 | 0.0 | | | |

Sources of basic data: Family Income and Expenditure Survery (FIES), NSO

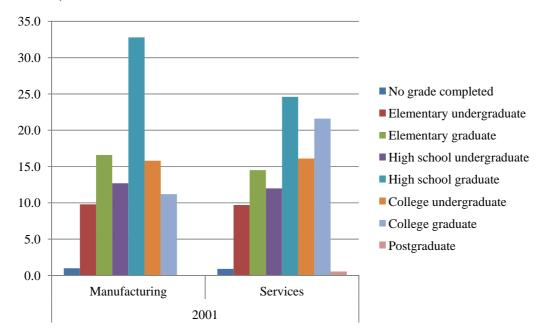
^{1/}http://www.adb.org/documents/books/key_indicators/2009/xls/MDG-1-01A.xls

²/WB World Development Indicators

^{3/}less than 2.0 percent; from ADB Basic Statistics 2011

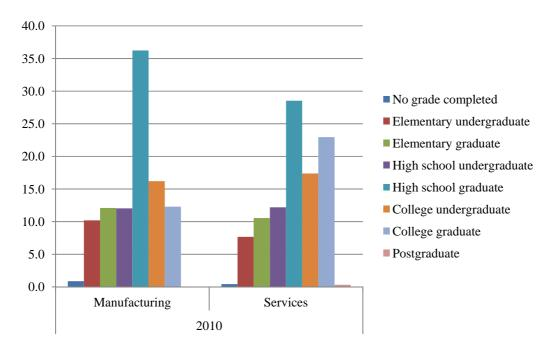
^{4/}Based on National Statistical Coordination Board of Philippines (NSCB) data

Figure A.1: Frequency Distribution of Educational Attainment of Workforce in Manufacturing and Services, 2001



Sources: LFS, NSO

Figure A.2: Frequency Distribution of Educational Attainment of Workforce in Manufacturing and Services, 2010



Sources: LFS, NSO

Table A.4: Real value added per worker (in pesos) a/

| | | | | N / 6 / . | Ratio | | | | | | |
|------|-------------|----------|----------|-------------------|---------------------|----------------------------|----------------|--------------------|--|--|--|
| | Agriculture | Industry | Services | Manufacturin g | Industry to Agri | Industry to Services | Mfg to Agri | Mfg to Services | | | |
| 1995 | 15,621 | 70,931 | 33,474 | 77,473 | 4.5 | 2.1 | 5.0 | 2.3 | | | |
| 2000 | 18,385 | 74,788 | 33,701 | 84,291 | 4.1 | 2.2 | 4.6 | 2.5 | | | |
| 2005 | 19,033 | 81,434 | 36,765 | 95,964 | 4.3 | 2.2 | 5.0 | 2.6 | | | |
| 2009 | 21,473 | 93,050 | 39,723 | 112,594 | 4.3 | 2.3 | 5.2 | 2.8 | | | |

Source of basic data: National Statistical Coordination Board of Philippines(NSCB). National Accounts of Philippines; National Statistics Office Index of Labor Force Statistics

Note: a/- Defined as Value added divided by Total employment in the sector. Each entry is a three-year average of the year indicated, the previous yar, and the succeeding year, using 1985 prices

Table A.5: Average Daily Basic Pay of Wage Workers in 2009 (pesos)

| | Manufacturing Sector | Services Sector |
|---|-------------------------|--------------------|
| Elementary graduates, elementary education | 198 | 164.7 |
| High school graduates, high school education | 264.6 | 209.4 |

Source: Labor Force Survey, January 2010

Comments on the paper#

Chheang Vannarith

Executive Director, Cambodian Institute for Cooperation and Peace, Cambodia

- I am ready to subscribe to the statement. It is a timely and urgent message to policy makers and implementers. Without addressing the issue of inequality, the region cannot realize its vision of building a true regional community. To have sustainable peace, stability, and development, it requires strong democratic institutions and people's participation in and benefits from development projects and regional integration processes.
- 2. The paper well articulates the root causes, factors, and consequences of rising inequality in the region with some case studies. Never the less, the factual analysis of the current development gap within ASEAN, especially between CLMV countries and other member countries of ASEAN is relatively limited. The uneven development within each ASEAN member countries requires more attention and policy intervention.
- 3. For the appendix on inequality in selected countries, institutional factor can stand alone in addition to structural, economic, and political factors. Institutions refer to both national and international institutions. Global governance institution needs to reform as well in order to address inequality at the global level.
- 4. Is capitalism a structural problem? Then how can East Asia invent its own type of capitalism? It is necessary to go beyond the typology of capitalism between East and West. The common denominators, however, are democratic institutions and good governance. State-market-people partnership needs to be strengthened and development-environment-culture nexus needs to be further integrated.
- 5. The paper highlights SME sector as the key to address inequality. However, It should also emphasize garment, agriculture, and tourism sectors since they are the current key sources of income and employment for the less developed countries and communities.

.

[#] These are the comments by RIN members for the draft paper by Dr. Josef T. Yap in March 2013.

6. The statement can add another appendix or sub-section on who are the key actors in addressing inequality. Then provide concrete policy recommendations and action plans for those actors. ERIA can provide more support to development actors and stakeholders in the region in further identifying certain strategic entry points and enhancing intervention policy and action plans to effectively address the issues of inequality and uneven development.

Zhao Jianglin

Senior Fellow, National Institute of International Strategy, Chinese Academy of Social Sciences, China

Firstly, I agree with the points of view from Dr. Yap on inequality. This is a good paper. It presents us a clear picture of inequality in East-Asian region and a new solution to the inequality problem through regional economic integration.

Secondly, the recent trend of China's inequality seems to prove the "efficient fiscal policy". China's Gini Coefficient has been going down slightly during the past few years according to the new statistical data. The future policy of China would focus on reducing the inequality and income disparity.

Thirdly, I would like to present my small doubts on the feasibility of the solution through regional economic integration suggested by the paper. Although the solution through regional economic integration is a good way and the paper also emphasis the importance of SMEs in the role of the solution, it seems not enough for the inequality problem. Can the paper offer other ways or paths at the regional level to help solve the inequality?

Ikuo Kuroiwa

Director General, Institute of Developing Economies, Japan

- (1) New Economic Geography predicts that declining transport costs and accompanying industrial agglomeration in the "core" region will (at least initially) increase income disparity between the "core" and "periphery (i.e. lagging)" regions. That is to say, infrastructure development, especially that of transport infrastructure, does not always lead to more equitable development.
- (2) As seen in China in the 1990's, regional integration (and export-oriented development strategy) tends to increase location advantage of the coastal region which has superior access to international market, so that it may increase income disparity between the coastal and inland regions.

From (1) and (2), we may conclude that it is (often) difficult to achieve two goals (i.e. growth and equity) by a single policy. It must be clearly indicated that regional integration (as well as integration of domestic market through well-connected transport network) may increase regional disparity. It is thus necessary for the government to intervene in the market to address regional disparity. In addition, since the budget resource in developing economies is strictly limited, it is necessary to strike a balance between growth (which can be maximized by allocating more resources to urban (industrial) infrastructure) and equity (which can be attained by allocating more resources to rural infrastructure).

I think that it would be more precise, if you clarify the issues raised above.

Gary Richard Hawke

Senior Fellow, New Zealand Institute of Economic Research, New Zealand

I generally agree with Josef's analysis, and will be happy to subscribe to the paper as a RIN statement. (I assume that as with previous statements, there will be a succinct statement of conclusions and recommendations, supported by a more "academic" analysis.)

I would give more emphasis to the point that conventional presentations on inequality have major limitations. They are too often read as "static"; those at the bottom of the distribution are "poor" and will always be "poor". When we have information about transition rates, they usually show a great deal of movement. Another way of putting this is that the static measures of inequality at a point of time are a poor indication of the inequality in lifetime incomes.

I would therefore insert "as conventionally measured" in the first sentence.

Perhaps we should be more careful with statements about increasing inequality anyway. Table 1 shows the different experiences of ASEAN members, as many having diminished inequality as conventionally measured as having increased inequality. João Pedro Azevedo, María Eugenia Dávalos, Carolina Diaz-Bonilla, Bernardo Atuesta and Raul Andres Castañeda "Fifteen Years of Inequality in Latin America How Have Labor Markets Helped?" World Bank Policy Research Paper WPS6384 (March 2013) reports varied experience within Latin America but an overall decline in income inequality, driven by a decline in inequality in market labour income which in turn is "mainly driven by falling returns to education and experience". The authors caution that the initiating increased access to education has to continue to generate skills, and that Latin America is currently benefiting from a demographic transition whereby more of the population is in working ages. Of course, declining returns to education should generate further enquiry. While the spread of education is welcome, we should immediately wonder those with knowledge and skills have opportunities to use them, and especially whether innovation is contributing as much to social and economic progress as it could. In turn, that would remind us that we in a world where most impact from education and skill formation comes from continued ability to adapt to change which is even more important among those in employment than it is in foundational education.

The distinction between "inequality" and "inequity" is recognised, as on p. 2. However, while there is a quantitative/qualitative aspect of the distinction, I think that the deepest aspect is that we do not regard equality as optimal even though we tend to think that those with more than us are unduly lucky; the main reason for this for economists is the importance of incentives. Should we be more precise in using unequal rather than inequitable? (e.g. p. 3; who could oppose distribution "more equitably without sacrificing productivity gains" p.8 but does that mean more equally)?

This is obviously related to the issue of outcomes versus opportunity. It is the latter which the modern emphasis on "inclusive growth" most naturally refers to. Perhaps we should underline the difference between "poverty" and "inequality" and celebrate the decline in the former even though it has focused attention on inequality. I would increase the emphasis on inequality being related to confidence in institutions and political processes. It is not so much that the political influence of the wealthy affects taxation and regulation – which I suspect is much less even in the US than p. 4 suggests – as that capabilities of government are diminished by unwillingness to submerge immediate interests confident that the overall outcome will be fair.

That could lead to an increased emphasis on the positive relationship between regional economic integration and management of inequality. The ERIA assessment quotes on pp. 11 ff. could be seen as the core of the paper's argument.

If we seek a shorter statement to which this paper would be attached, should the principal points be:

- The region is experiencing changes in income distribution which in many cases include increases in equality;
- The impact of increasing inequality includes challenges to social cohesion and to support for processes of economic development and state-building;
- Frustration of the regional economic integration would exacerbate rather than alleviate the challenges of inequality;
- The appropriate response is to build into the process of regional economic integration adjustment mechanisms which facilitate social and economic progress for those disadvantaged by increased inequality;
- This is the reason for seeing the "growth agenda" as an indispensable component of regional economic integration; in particular, growth should be inclusive and innovative;
- Especially important are

- infrastructural development and promotion of connectivity which enable regions which are threatened with being left behind with access to increased prosperity; critical to this is likely to be the spread of international production networks;
- Inequality within regions is best addressed by promoting social mobility through dissemination of education and skills that permit participation in economic development and regional integration, recognising that innovative growth requires new learning among the employed workforce as well as in foundational education.

Much could be written about every element of this, and the challenge will be to keep it short. There should also be explicit connections to the content of Josef's paper but that is best done when we have agreement on the framework.

Specific points:

- p. 1 I would describes the suggestion of the Occupy Wall Street movement as a "claim" or even an "absurd claim" rather than a "view".
- p. 2 Table 1 shows the Gini coefficient not increasing in 5 out of 10 countries which is rather different from the overall impression of the paper that measured inequality has mostly been increasing.
- p. 3 Is it expenditure trends which are instrumental in the Kuznets curve? In my experience mostly with developed economies tax contributes at least as much to less inequality in post-tax & transfer income than in market incomes. (But I do not know Cypher & Dietz 2009)
- p. 4 Is the point that even when poverty is declining, more of the population may be becoming *relatively* worse off as inequality increases, or do you mean absolutely worse off?
- p. 5 The Bergson-Samuelson simple social welfare model which is just a formalization of Pigou and diminishing marginal utility of income has been superseded by the work of Tony Atkinson and OECD using a range of elasticities relating preferences for levels of income and equality. That allows explicitly for different political judgments
- p. 6 As the ADB observes, globalization can certainly affect income distribution but in either direction.

- p.8 I'm sure the financial sector resisted regulation of derivative trading, but I doubt whether Stiglitz is right in the emphasis he gives it. The critical decision was the right balance to be struck between the gains from flexibility in financing transactions and the security from mechanisms such as clearinghouses which facilitated monitoring of risk. In retrospect, it is clear that the decision made was wrong, but perhaps the learning process could not be circumvented? We should certainly not buy into the European belief that unspecified "more regulation" is the answer. Robert Heath "Why are the G-20 Data Gaps initiative and the SDDS Plus (Special Data Dissemination Standard Plus) Relevant for Financial Stability Analysis" *IMF Working Paper* WP/13/6 (January 2013) shows the complexity of monitoring financial risks, and the folly of seeing "poor regulation" as the cause of the Global Financial Crisis, or "more regulation" as a solution.
- p. 9 I am puzzled by the claim that "standard economic analysis" does not lead to recommendations to strengthen and improve institutions. The classic economics texts hardly support that – look at Lionel Robbins *The Theory of Economic Policy in English Classical Political Economy* (London: Macmillan, 1947).

Hank Lim

Senior Research Fellow, Singapore Institute of International Affairs, Singapore

- 1. I would like to congratulate Dr Yap for his insightful and comprehensive statement on addressing inequality in East Asia through Regional Economic Integration.
- 2. The basic underlying problems of income inequality are common to countries in East Asia. However, in order to be effective and sustainable in reducing and managing income inequality, economic measures must be linked to the institutional, legal, political and social realities of each country. To be workable and sustainable, the measures require a comprehensive and broad front long-term policy supported by the political leadership and buttressed by legal framework and institutional apparatus of the country.
- 3. Therefore, it is important to address major economic, social, legal, institutional characteristics and governance quality of a country in addressing inequality.
- 4. The Third RIN Statement is intended as a basic and broad policy guideline. To be workable and effective, each RIN member country requires a comprehensive and holistic understanding and knowledge of a particular country.
- 5. Rebalancing economic growth at the domestic level, physical connectivity and production network at the regional level will likely produce positive cumulative effects in reducing inequality.