ERIA Discussion Paper Series

Fiscal Policy and Equity in Advanced

Economies: Lessons for Asia

Gemma ESTRADA^{*}, James ANGRESANO[†], Jo Thori LIND[‡], Niku MÄÄTTÄNEN[§], William MCBRIDE^{**}, Donghyun PARK^{††}, Motohiro SATO^{‡‡}, and Karin SVANBORG-SJÖVALL^{§§}

January 2015

Abstract: Advanced economies have a longer history of leveraging fiscal policy to address inequality relative to developing Asia. We examine the country experiences of the Nordic countries, France, Japan, and the US, to draw lessons for developing Asia in its relatively new quest to use fiscal policy to promote inclusive growth. Those experiences suggest that fiscal policy can indeed be an effective tool for inclusive growth as long as it does not compromise fiscal sustainability or economic growth.

Keywords: Fiscal policy, inequality, inclusive growth, advanced countries, developing Asia.

JEL Classification: D31, H20, H50

^{*} Gemma Estrada is Senior Economics Officer at the Economics and Research Department of the Asian Development Bank, Manila, contact: <u>gestrada@adb.org</u>

[†] James Angresano is Professor of Political Economy at the College of Idaho, USA, contact: jangresano@collegeofidaho.edu

[‡] Jo Thori Lind is Associate Professor, Centre for the Study of Equality, Social Organization, and Performance (ESOP) and Department of Economics, University of Oslo, contact: <u>j.t.lind@econ.uio.no</u>

[§] Niku Määttänen is Research supervisor at the Research Institute of the Finnish Economy. contact: <u>niku.maattanen@etla.fi</u>

^{**} William Mcbride is Chief Economist at the Tax Foundation, Washington, DC, contact: <u>mcbride@taxfoundation.org</u>

^{††} Donghyun Park is Principal Economist, Economics and Research Department, Asian Development Bank, Manila, contact: <u>dpark@adb.org</u>

[‡]‡ Motohiro Sato is Professor at the Graduate School of Economics, Applied Economics, School of International and Public Policy, Hitotsubashi University, Japan, contact: <u>satom@econ.hit-u.ac.jp</u>

^{§§} Karin Svanborg-Sjövall is President of Timbro, Sweden, contact: karin.svanborg.sjovall@timbro.se

1. Introduction

While sustained rapid growth has sharply lifted developing Asia's general living standards and made a big dent in its poverty, the region now faces the problem of widening inequality. Asia's widening income gaps strengthen the case for governments around the region to play a more active and direct role in fostering equity. While advanced economies have a long history of actively using fiscal policy for redistribution, in developing Asia fiscal policy has put greater emphasis on facilitating growth rather than on promoting equity. In addition, much of developing Asia has a history of fiscal prudence, which gives the region some fiscal space to meet future fiscal demands. The critical issue facing the region is how to deploy fiscal policy to achieve a more equitable society, without undermining fiscal sustainability.

Asian developing countries have much to learn from the experience of advanced economies on how to make more active use fiscal policy to promote equity. After all, high-income countries have extensively used their fiscal policy to achieve a more equitable society (Heshmati *et al.*, 2014). But at the same time, some advanced economies find it increasingly difficult to finance their huge social spending. Developing Asia can learn valuable lessons from the experiences of advanced economies. Some of those lessons will be positive – i.e., what to emulate – whereas others will be negative – i.e., what to avoid. This note briefly examines some of the key lessons.

2. Fostering Equity and Economic Dynamism: The Nordic Model

Recent financial crises have prompted an increasing interest in what is known as the Nordic Welfare Model. While large parts of Europe struggle with enormous deficits and galloping unemployment, the Nordic countries have, by and large, enjoyed favourable economic growth coupled with social gaps that continue to be slight. Reflecting the experience of Finland, Denmark, Norway, and Sweden, the Nordic model provides an example of how fiscal policy can be more actively used to achieve equity. The experience of this group of countries shows that it is possible to achieve a strong economy while relying upon a large public sector to achieve a more equitable society through high taxes that fund extensive social insurance and welfare programs.

Nordic countries are among those with the lowest income inequality (Figure 1). The small income disparities in the Nordic countries are partly due to a redistribution of income via public tax-and-transfer schemes such as progressive income taxation, comprehensive unemployment insurance, and public pensions. Free access to education and health care services has also significantly contributed in equalizing economic opportunities. Naturally, these policies require a large public sector. In the Nordic countries, total tax revenue amounts to around 45 percent of GDP (Table 1).

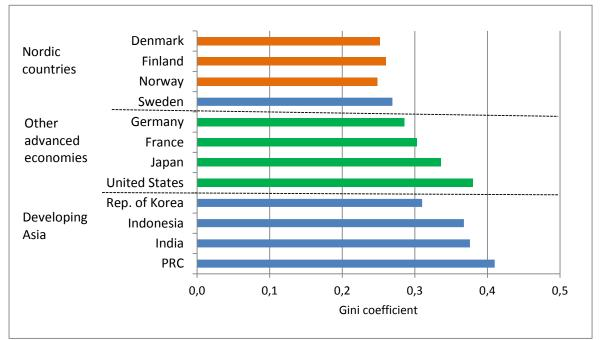


Figure 1: Income Inequality in Selected Economies

Note: Inequality data range between 2006 and 2009. *Source*: Organisation for Economic Co-operation and Development Data. <u>http://www.oecd.org/statistics/</u> (accessed 11 July 2014).

	GDP per capita (PPP) relative to US, %	Tax revenue relative to GDP, %	Labour productivity in manufacturing (ex. ICT) relative to US, %
Denmark	82.3	49.7	62
Finland	78.0	43.8	113
Norway	123.9	43.2	n.a.
Sweden	82.5	44.2	93
USA	100.0	25.1	100
EU-15 average	71.2	38.4	n.a.
OECD average	78.1	33.8	n.a.
Year	2012	2010/2012	2007

Table 1: Selected Indicators, Nordic Economies vs. Others

Note: n.a. = data not available; PPP = purchasing power parity

* EU-15 excluding Luxembourg. Tax revenue data for EU-15 and OECD averages are for 2010, while the rest are for 2012.

Sources: International Monetary Fund, Fiscal Monitor (April 2013) and World Economic Outlook Database (October 2014); Maliranta, et al. (2012)

Despite a very high tax burden, the Nordic countries are also quite rich. In 2012, GDP per capita in Denmark, Sweden, and Finland was around 80 percent of the US figure, while that of Norway was more than that of the US (Table 1). Arguably, an even better comparative measure of economic well-being is labour productivity (value-added/hours). Measurement of labour productivity is most reliable in manufacturing industries. Except for Denmark (that has a strong service sector), labour productivity in manufacturing appears to be at the same level, or even higher in the Nordic countries than in the US. In other words, the Nordic countries have been able to combine economic efficiency and low income inequality remarkably well. Since the Nordic countries also share many similarities in terms of institutions and policies, it has become commonplace to refer to a 'Nordic model'.

One important factor driving Nordic countries' egalitarian distribution of income is its strong labour movement and large degree of centralized wage bargaining. Centralized and coordinated wage bargaining tends to increase the lower wages more than the higher ones, leading to a compression of wages. In economic terms, low productivity workers are paid more than their marginal product whereas high productivity workers are paid below theirs. This leads to less productive workers being expensive whereas highly productive workers are cheap compared to trading partners. For this reason, low productivity firms, which would usually employ the former, struggle to stay in business. Driving out low productivity firms and strengthening high productivity firms enhance the process of creative destruction, enhancing the growth of productivity.

Many of the policies and institutions in Nordic countries reflect a common cultural and historical background. It is probably not possible nor desirable to try and bring the Nordic model as such into culturally very different societies, such as Asian countries. Moreover, the Nordic model has its problems. In particular, population ageing has raised concerns about the sustainability of the generous public pension and health insurance systems. Yet the development of social policies in the Nordic countries has followed, albeit imperfectly, certain quite sensible principles that at least help explain why the Nordic model has worked so well. (For an extensive discussion about the Nordic model, with a focus on its current challenges, see Andersen, *et al.*, 2007.)

A common feature among Nordic countries is that the state guarantees a generally acceptable standard of living, a perspective related to the relationship between the individual and the public sector that has come to be called state individualism. This assumes a strong state that relieves the family of most of its responsibility to provide for the household through high taxation and a well-developed public sector. The welfare state reallocates resources and strives to even out chances in life through extensive national transfer and social insurance systems.

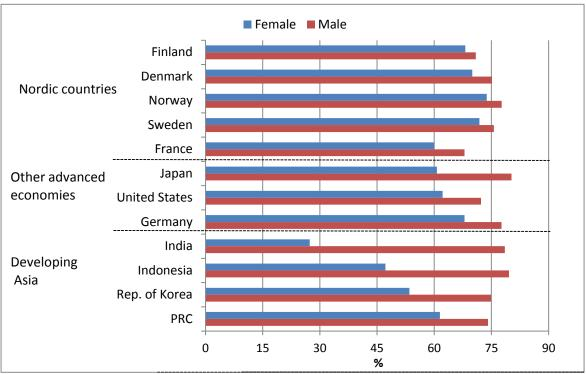
A social innovation adopted in Nordic countries is the opportunity for private companies to deliver state-funded welfare services. On the one hand, this is a potentially important new export market. On the other hand, the opportunity to do business gives people, women in particular, a chance to develop new business and welfare services – services they previously provided without pay and, more recently, solely within the framework of the low-income public sector. Above all, however, the idea of completely or partially state-funded freedom of choice in terms of education offers the chance to combine the capacity of private enterprises to be innovative and effectively manage resources with an equal-opportunity approach that gives also students and parents with limited resources the chance to place demands on the education system.

The Nordic model illustrates how fiscal policies can be desirable for both equity and efficiency reasons. An example from the Nordic countries is the equal opportunity education system: it reduces economic inequality by increasing social mobility and improves economic efficiency by helping to harvest talents for gainful economic activity. Another example is subsidized day care and other policies that make it easier to combine work and family life. The Nordic model relies on the two-income family, placing high

demands on extensive childcare and elderly care services. Hence, female employment rates are quite high in all Nordic countries and are very close to male employment rates (Figure 2). This helps to sustain the public sector via high tax revenues. In a way, the high female employment rate was also a prerequisite for expanding the public sector.

The parental insurance system is uniquely generous, and designed to encourage fathers to take time off from work to spend with their children. None of the Nordic countries have joint taxation in families any longer since this is considered to stifle women's participation in the labour market. This means that women have unique opportunities for social participation on terms comparable to those for men.

Figure 2: Employment-to-Population Ratios in Selected Economies in 2012, by Gender



Note: PRC = People's Republic of China.

Sources: International Labour Organization, Key Indicators of the Labour Market, 8th Edition; OECD iLibrary. <u>http://www.oecd-ilibrary.org/employment/employment-rate_20752342-table4</u> (accessed 31 July 2014).

Supporting Nordic countries' large public sector is their vibrant economy. Nordic economies are quite dynamic, as seen in the intensity of job creation and job destruction (Bassanini and Garnero, 2012). The process of 'creative destruction' helps in sustaining high productivity growth in the private sector. In terms of job creation and job destruction, Denmark and Finland are about as dynamic as the United States (US) (Figure 3). Social

policies in the Nordic countries have helped to generate political support for free markets and international trade and made it easier for workers to accept growth-enhancing structural changes. For instance, unemployment insurance and other elements of social security can be seen as mechanisms through which the winners from technological change and globalization compensate the losers.

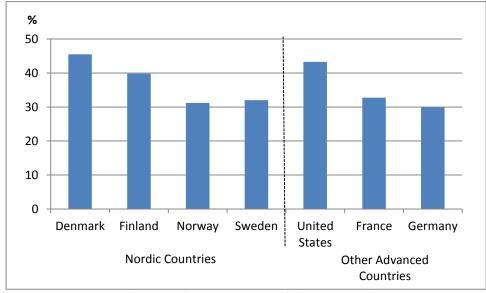


Figure 3: Worker Reallocation in Selected Economies, 2000-2007

3. Meeting the Preconditions for a Generous Social Welfare System: The Contrast between France versus Sweden

A generous social welfare system is based on a premise that an economy exhibits sufficient growth to generate adequate tax revenue. Raising social insurance and welfare spending too far so that the preconditions for achieving favourable growth rates and fiscal stability are violated will cause the economy to go in reverse. When necessary, it is important to introduce pragmatic reforms to satisfy the preconditions for achieving favourable growth and fiscal sustainability.

A comparison of economies demonstrates the importance of good government policies that promote sustained growth and that mitigate poverty and income inequalities. Sweden's social democratic policies are generally studied as a success story. France has also committed itself to social democratic policies, but with less success. Sweden had

Note: Worker reallocation is defined as the sum of hiring rate and separation rate. *Source*: Bassanini and Garnero, 2012.

sound macroeconomic performance prior to 1980, and again after its early 1990 crisis. France, however, featured a similar favourable economy throughout several decades prior to the 1990s, but not thereafter. A comparison of French and Swedish development indicators in the data below suggests why France has been less successful. What appears to be the critical factor is the two countries' response to their respective crises. This comparison may therefore offer useful lessons for Asian economic policymakers.

The case of France illustrates the risks of delaying necessary reforms when necessary preconditions fail. Similar to Nordic countries, the philosophy underlying the French social democratic model is to establish a fair society, whereby the entire society shares the financial burden of universal, nondiscriminatory social services, and a safety net. Inequalities would be reduced through redistribution programs that seek to raise direct wages and social welfare payments for lower income groups. The State acts as the primary guarantor against social risks such as unemployment, ill health, disability and old age while providing essential services such as education, housing, and childcare. To satisfy these goals, France relies on a range of measures, including public works and unemployment benefits; relatively early retirement age; universal health care and pensions; four to six weeks of guaranteed paid vacations; nationalization of many industries; extensive subsidies to support and regulate the private sector while maintaining employment security; and universal allowance for families with at least two children. For any government to fund these commitments and ensure financial stability, economy should have high rates of economic growth to generate sufficient tax revenue, the average life expectancy should only moderately exceed average retirement age, and state should manage well its public spending. France was able to satisfy the economic preconditions before the 1990s, after which a decline in economic performance has become evident (Figure 4). Government expenditure as percent of GDP rose to above 50 percent by the mid-1990s partly due to rising subsidies for declining industries and partly due to rapidly rising social insurance and welfare program spending. Taxes rose to levels among the highest in OECD, but not enough to prevent budget deficits that exceeded Maastricht requirements during the late 1990s and again since 2010. Gross government debt as a percentage of GDP has reached over 90 percent of GDP. Debt service now consumes about 14 percent of annual government spending. Private sector job creation remains low. Unemployment remains officially above nine percent, while youth unemployment has exceeded 20 percent since the mid-1990s (Figure 5). A looming issue is an unsustainable welfare state funding.

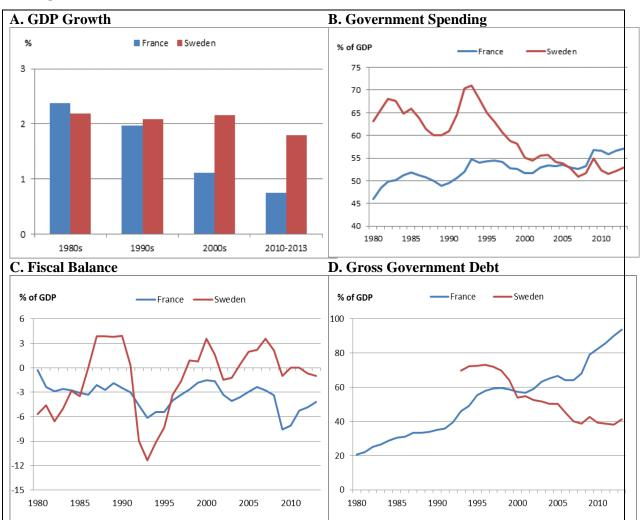
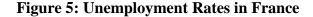
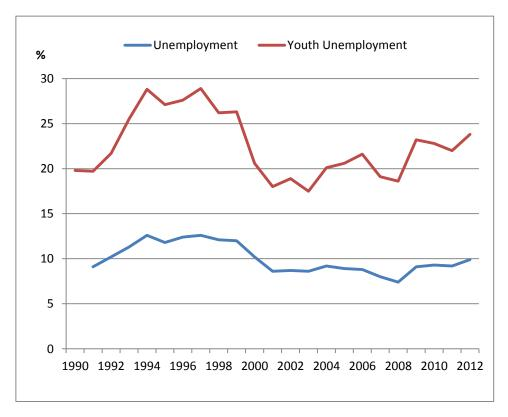


Figure 4: Selected Macroeconomic Indicators of France and Sweden

Sources: International Monetary Fund, *World Economic Outlook*, April 2014; World Bank, World Development Indicators online database (accessed 31 July 2014).





Source: International Labour Organization, Key Indicators of the Labour Market, 8th edition.

By contrast, the experience of Sweden shows how a pragmatic and firm response to an economic crisis can be important in staging a robust recovery. The country's economic performance was favourable until about the 1980s, but in the early 1990s the country sank into a serious macroeconomic and financial crisis. In contrast to France, Sweden introduced a series of macroeconomic, financial, labour market, and social insurance reforms, resulting in an economic recovery by 2000. While the country's budget deficit swelled to around 10 percent of GDP in the early to mid-1990s, this fell to just around two percent 10 years later (Figure 4). Gross government debt fell from over 70 percent of GDP in the latter half of the 1990s to just around 40 percent by 2007, and has steadily fallen since then. The country's Human Development Index (HDI) ranking, which had been as high as 2nd in 1987 before falling to 10th in 1995, was 7th in 2012. Further, its 2010 Global Competitiveness Ranking rose to 2nd in 2010, and was 6th in 2013, as compared to its 13th place ranking in 2000. The lesson for developing Asia is, as Sweden demonstrates, that a social democracy that introduces pragmatic, substantive macroeconomic, labour market, and social insurance and welfare program reforms to satisfy necessary preconditions can

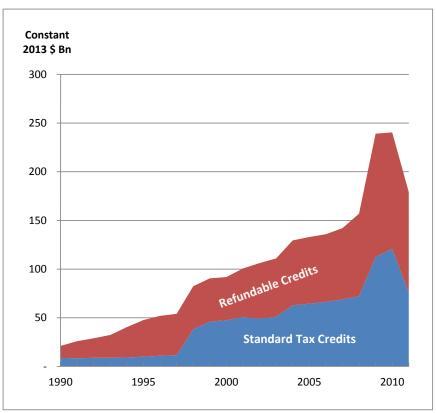
still achieve highly favourable macroeconomic indicators, including financial stability and enviable HDI and Global Competitiveness rankings.

4. Separating Welfare Spending from Taxation: The US Experience

Integrating welfare support into the tax systems is a practice seen among some advanced countries. Income support is provided through tax credits, deductions, and other similar types. As seen in the experience of the US, the scheme, if not carefully implemented, can be more complicated and less transparent than direct welfare spending and can entail huge fiscal costs.

A significant part of the welfare spending in the US is through the tax code. For instance, the US does not tax employer-provided healthcare, resulting in over \$250 billion in lost tax revenue (Horpedahl and Searles, 2013). The US also provides about \$60 billion in aid to working families in the form of the earned income tax credit and another \$60 billion for low- and middle-income families with children (Carasso and Steuerle, 2011). The child credit and earned income tax credit are the two largest so-called refundable tax credits, which means they are payable even beyond any tax liability (Cole, 2014). Figure 6 shows the dramatic growth of refundable tax credits since 1990. Welfare spending in the tax code is also part of Obamacare, since the law's healthcare exchange subsidies are implemented as refundable tax credits, so the upward trend is expected to continue.





Source: Cole, 2014.

Welfare programs run through the tax code are in many ways more complicated and less transparent than those run through traditional spending agencies, resulting in high rates of fraud and error. For example, the Treasury Inspector General found that about 25 percent or over \$10 billion per year, of earned income tax credit payments were made in error in 2003-2012 (Government of the United States, Treasury Inspector General for Tax Administration, 2013). Welfare in the tax code also leads to excessive spending since tax provisions do not experience the same level of scrutiny and oversight as spending programs. Further, welfare spending in the tax code reaches the recipients just once a year, during tax filing season in Spring, making it less effective at providing income security.

The US experience shows that a welfare system implemented through the tax code can be complex, opaque, and poorly targeted. Further, it can be seriously held back by insufficient oversight. A main lesson for developing countries in Asia and elsewhere is to keep welfare spending out of the tax code.

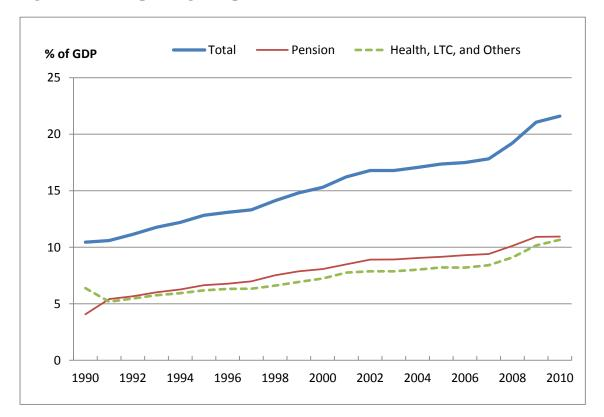
5. Addressing the Challenge of Population Aging: The Case of Japan

Demographic shifts due to rising life expectancy rates and falling fertility rates are a huge source of fiscal pressure among advanced economies. In general, advanced economies face the daunting challenge of a rapidly growing elderly population. The issue is particularly acute in Japan: the country's share of the elderly population or those aged 65 and above are expected to rise from about 25 percent in 2013 to 30 percent by 2030, and up to 40 percent by 2050 (United Nations, 2013). Thus, providing income security for the elderly and the fiscal burden this entails have been increasingly serious concerns.

Japan was the first among the large East Asian economies to build a welfare state during the initial stages of its rapid economic growth. The country currently has a comprehensive social welfare system that includes pension, health, social assistance, and disability benefits. Pension schemes were initially established under the principle of reserve financing. As the social security system evolved, it came to a point that the reserves became insufficient to cover current payouts, thus requiring the government to shift to pay-as-you-go schemes, i.e., the current pension payments are financed from contributions of current workers (Ogawa, *et al.* 2012). The scheme may work when an economy exhibits high growth; otherwise, the fiscal burden is passed on to the next generations. Further, the current weak link between benefit and payment makes social security contributions act like a de facto tax that, in turn, raises labour cost and undermines employment. The country's current social welfare system is based on the presumption of high economic growth and a favourable demographic profile. Since low economic growth has persisted and the society is ageing, there have been concerns on intergenerational equity and fiscal sustainability.

In 2010, Japan's health and long-term care spending has already reached about 10 percent of GDP and is expected to rise significantly in the coming years (Figure 7). The government views rising health and long-term care spending as an opportunity to promote sectors linked to healthcare services. For instance, pharmacy and medical equipment have the potential to become leading industries. Medical tourism can also benefit from rising healthcare needs. Home and institutional care for the elderly requires a large manpower, and thus can offer job opportunities. Robotics can also be developed to support long-term care. The government has identified the National Institute of Health as a centre of medical

technology research and development. Beyond supporting industries that cater to the healthcare needs of the elderly, the government also needs to institute reforms to help ease various constraints in the health sector, such as stemming stringent regulations that protect vested interests and providing greater scope for market-oriented reforms.





Note: LTC = long-term care. *Source*: Sato, 2014.

In general, countries at the advanced stage of demographic transition including those in developing Asia may well benefit from implementing structural reforms. Now is the opportunity to raise the urgency of carrying out needed reforms. These include developing the finance sector to promote savings and productive investment, enabling the education sector to foster life-long learning that provides more work opportunities for the elderly, and implementing labour market reforms to help raise productivity and alleviate labour shortages. Moreover, countries should strengthen their pension, healthcare, and overall social security systems for their large and rising elderly populations.

6. Policy Implications for Developing Asia

Widening income inequality in developing Asia strengthens the case for governments around the region to play a deeper role in fostering equity. The experience of advanced countries has shown that fiscal policy can help drive down inequality. For example, public spending for education and healthcare can help equalize economic opportunities. In developing Asia, public spending on education amounts to only about 2.9 percent of GDP, compared to 5.3 percent for advanced economies. The region trails even far behind public spending for healthcare, at 2.4 percent of GDP, compared to 8.1 percent for advanced economies. Clearly, there is a large scope for the region to increase spending in both education and healthcare. In addition to such spending that promotes both growth and equity, there is a case for expanding the social safety net of public transfers and subsidies, as long as the transfers and subsidies are selective and targeted to the most needy and vulnerable groups.

Boosting equity-promoting spending will be critical for the region, but so is guarding government finances so as not to undermine growth and stability. Developing Asia should learn from the experience of advanced countries that have suffered from the consequences of having unsustainable levels of government spending. Broader public spending will require strengthening fiscal mobilization efforts and exploring other sources of revenues. Sustainable inclusive fiscal policy requires sustainable public finances. The experience of the Nordic countries suggests that it is possible to have the best of both worlds comprehensive social protection and economic dynamism. While those countries are much richer than developing Asia, their experience implies that more inclusive fiscal policy need not come at the expense of growth. For Asia, an especially significant and relevant component of the Nordic model is equal opportunity for all in education. Indeed a cornerstone of the model is universal access to high-quality education. Another distinctive feature of the Nordic model which holds valuable lessons for developing Asia is the role of innovative policies. A good example is provision of state-funded social welfare services by private companies. Such innovation contributes to better and more efficient delivery of basic public services, and delivers a bigger bang for each fiscal buck.

Rapid population ageing poses significant medium-term fiscal challenges for developing Asia. It also creates a serious risk of widespread old-age poverty since the region's pension systems are underdeveloped and family-based old-age support systems are weakening. The realization of the risk will adversely affect equity by widening the gap between the working-age population and the elderly. Therefore, significant reforms are needed to strengthen pension, healthcare, and social insurance systems. To support growth, it is also important that countries with young demographic profiles take advantage of demographic dividends while they last, by placing high investments on physical and human capital and by promoting social, economic, and political institutions that facilitate growth (ADB, 2011). Sustaining rapid economic growth will be important in generating sufficient revenues.

References

- Andersen, T., B. Holmström, S. Honkapohja, S. Korkman, H.T. Södeström, J. Vartiainen (2007), 'The Nordic Model – Embracing Globalization and Sharing Risks', ETLA B232, Taloustieto Oy.
- Asian Development Bank (2011), Asian Development Outlook: Preparing for Demographic Transition. Manila: Asian Development Bank.
- Bassanini, A. and A. Garnero (2012), 'Dismissal Protection and Worker Flows in OECD Countries: Evidence from Cross-Country/Cross-Industry Data', *Discussion Paper* Series Institute for the Study of Labor, Bonn.
- Carasso, A. and C. E. Steuerle (2011), *The Tax Policy Briefing Book: A Citizen's Guide for the 2008 Election and Beyond.* Washington, D.C.: Tax Policy Center, Urban Institute and Brookings Institution.
- Cole, A. (2014), 'Changes in Refundable Tax Credits. Fiscal Fact No. 419, Tax Foundation', Washington, D.C. Available at: <u>http://taxfoundation.org/article/changes-refundable-tax-credits</u> (accessed 1 Aug. 2014).
- Government of the United States, Treasury Inspector General for Tax Administration (2013), 'The Internal Revenue Services is Not in Compliance with Executive Order 13520 to Reduce Improper Payments', Reference Number 2013-40-084, Washington D.C.
- Heshmati, A., J. Kim, and D. Park (2014), 'Fiscal Policy and Inclusive Growth in Advanced Countries: Their Experience and Implications for Asia', *ADB Economics Working Paper Series* No. 422. Manila: Asian Development Bank.
- Horpedahl, J. and H. Searles (2013), *The Tax Exemption of Employer-Provided Health Insurane. Mercatus on Policy.* Arlington, Virginia: Mercatus Center at George Mason University.
- Maliranta, M., N. Määttänen and V. Vihriälä (2012), 'Are the Nordic Countries Really Less Innovative than the US?', VoxEU.Org, 19.12.2012.

- Ogawa, Naohiro, S- H Lee, R. Matsukura, A- C Tung, and M. S. Lai (2012), 'Population Aging, Economic growth, and Intergenerational Transfers in Japan: How Dire are the Prospects?', In Park, D. S-H Lee, and A. Mason, (eds.) *Aging, Economic Growth, and Old-Age Security in Asia*. Cheltenham and Northampton: Asian Development Bank and Edward Elgar.
- Sato, M. (2014), 'Japanese Social Welfare and Growth', unpublished mimeo.
- United Nations, Department of Economic and Social Affairs, Population Division (2013), World Population Prospects: The 2012 Revision, DVD Edition.

No.	Author(s)	Title	Year
2015-04	Gemma ESTRADA, James ANGRESANO, Jo Thori LIND, Niku MÄÄTÄNEN, William MCBRIDE, Donghyun PARK, Motohiro SATO, and Karin SVANBORG- SJÖVALL	Fiscal Policy and Equity in Advanced Economies: Lessons for Asia	Jan 2015
2015-03	Erlinda M. MEDALLA	Towards an Enabling Set of Rules of Origin for the Regional Comprehensive Economic Partnership	Jan 2015
2015-02	Archanun KOHPAIBOON and Juthathip JONGWANICH	Use of FTAs from Thai Experience	Jan 2015
2015-01	Misa OKABE	Impact of Free Trade Agreements on Trade in East Asia	Jan 2015
2014-26	Hikari ISHIDO	Coverage of Trade in Services under ASEAN+1 FTAs	Dec 2014
2014-25	Junianto James LOSARI	Searching for an Ideal International Investment Protection Regime for ASEAN + Dialogue Partners (RCEP): Where Do We Begin?	Dec 2014
2014-24	Dayong ZHANG and David C. Broadstock	Impact of International Oil Price Shocks on Consumption Expenditures in ASEAN and East Asia	Nov 2014
2014-23	Dandan ZHANG, Xunpeng SHI, and Yu SHENG	Enhanced Measurement of Energy Market Integration in East Asia: An Application of Dynamic Principal Component Analysis	Nov 2014
2014-22	Yanrui WU	Deregulation, Competition, and Market Integration in China's Electricity Sector	Nov 2014
2014-21	Yanfei LI and Youngho	Infrastructure Investments for Power Trade and	Nov

ERIA Discussion Paper Series

No.	Author(s)	Title	Year
	CHANG	Transmission in ASEAN+2: Costs, Benefits,	2014
		Long-Term Contracts, and Prioritised	
		Development	
	Yu SHENG, Yanrui	Market Integration and Energy Trade Efficiency:	Nov
2014-20	WU, Xunpeng SHI,	An Application of Malmqviat Index to Analyse	2014
	Dandan ZHANG	Multi-Product Trade	2014
	Andindya		
2014-19	BHATTACHARYA	ASEAN-India Gas Cooperation: Redifining	Nov
2014-19	and Tania	India's "Look East" Policy with Myanmar	2014
	BHATTACHARYA		
2014-18	Olivier CADOT, Lili	How Restrictive Are ASEAN's RoO?	Sep
2014-18	Yan ING	now Restrictive Are ASEAN'S ROO?	2014
2014 17		Import Penetration, Export Orientation, and Plant	July
2014-17	Sadayuki TAKII	Size in Indonesian Manufacturing	2014
	Tomoko INUI, Keiko	Japanese Small and Medium-Sized Enterprises'	I1
2014-16	ITO, and Daisuke	Export Decisions: The Role of Overseas Market	July
	MIYAKAWA	Information	2014
		Trade-off Relationship between Energy	
2014-15	Han PHOUMIN and	Intensity-thus energy demand- and Income Level:	June
2014-15	Fukunari KIMURA	Empirical Evidence and Policy Implications for	2014
		ASEAN and East Asia Countries	
2014 14	Course LEE	The Exporting and Productivity Nexus: Does	May
2014-14	Cassey LEE	Firm Size Matter?	2014
2014 12	Viton 711ANC	Productivity Evolution of Chinese large and	May
2014-13	Yifan ZHANG	Small Firms in the Era of Globalisation	2014
	Valéria SMEETS,		
2014 12	Sharon	Offshoring and the Shortening of the Quality	May
2014-12	TRAIBERMAN,	Ladder: Evidence from Danish Apparel	2014
	Frederic WARZYNSKI		
2014 11	Inkua CHEONG	Korea's Policy Package for Enhancing its FTA	May
2014-11	Inkyo CHEONG	Utilization and Implications for Korea's Policy	2014
0014.10	Sothea OUM, Dionisius	Constraints, Determinants of SME Innovation,	May
2014-10	NARJOKO, and Charles HARVIE	and the Role of Government Support	2014

No.	Author(s)	Title	Year
2014-09	Christopher PARSONS	Migrant Networks and Trade: The Vietnamese	May
2014-07	and Pierre-Louis Vézina	Boat People as a Natural Experiment	2014
0014.00	Kazunobu HAYAKAWA and	Dynamic Tow-way Relationship between	May
2014-08	Toshiyuki MATSUURA	Exporting and Importing: Evidence from Japan	2014
		Firm-level Evidence on Productivity	1
2014-07	DOAN Thi Thanh Ha and Kozo KIYOTA	Differentials and Turnover in Vietnamese	Apr 2014
		Manufacturing	2014
		Multiproduct Firms, Export Product Scope, and	Apr
2014-06	Larry QIU and Miaojie YU	Trade Liberalization: The Role of Managerial	2014
	10	Efficiency	2014
		Analysis on Price Elasticity of Energy Demand	Apr
2014-05	Han PHOUMIN and Shigeru KIMURA	in East Asia: Empirical Evidence and Policy	Apr 2014
		Implications for ASEAN and East Asia	2014
	Youngho CHANG and Yanfei LI	Non-renewable Resources in Asian Economies:	Feb 2014
2014-04		Perspectives of Availability, Applicability,	
		Acceptability, and Affordability	
2014-03	Yasuyuki SAWADA and Fauziah ZEN	Disaster Management in ASEAN	Jan
2011 05			2014
2014-02	Cassey LEE	Competition Law Enforcement in Malaysia	Jan
2011.02			2014
2014-01	Rizal SUKMA	ASEAN Beyond 2015: The Imperatives for	Jan
2011 01		Further Institutional Changes	2014
2013-38	Toshihiro OKUBO, Fukunari KIMURA,	Asian Fragmentation in the Global Financial	Dec
2013-38	Nozomu TESHIMA	Crisis	2013
2012 27	Xunpeng SHI and	Assessment of ASEAN Energy Cooperation	Dec
2013-37	Cecilya MALIK	within the ASEAN Economic Community	2013
2012 25	Tereso S. TULLAO, Jr.	Eduction and Human Capital Development to	Dec
2013-36	And Christopher James CABUAY	Strengthen R&D Capacity in the ASEAN	2013
		Estimating the Effects of West Sumatra Public	
2013-35	Paul A. RASCHKY	Asset Insurance Program on Short-Term	Dec
		Recovery after the September 2009 Earthquake	2013
	Nipon POAPONSAKORN and	Impact of the 2011 Floods, and Food	Nov
2013-34			

No.	Author(s)	Title	Year
2012 22		Development and Resructuring of Regional	Nov
2013-33	Mitsuyo ANDO	Production/Distribution Networks in East Asia	2013
2012.22	Mitsuyo ANDO and	Evolution of Machinery Production Networks:	Nov
2013-32	Fukunari KIMURA	Linkage of North America with East Asia?	2013
2013-31	Mitsuyo ANDO and	What are the Opportunities and Challenges for	Nov
2013-31	Fukunari KIMURA	ASEAN?	2013
2013-30	Simon PEETMAN	Standards Harmonisation in ASEAN: Progress,	Nov
2013-30	SIIIOII FEETMAN	Challenges and Moving Beyond 2015	2013
	Jonathan KOH and	Towards a Truly Seamless Single Windows and	Nov
2013-29	Andrea Feldman	Trade Facilitation Regime in ASEAN Beyond	2013
	MOWERMAN	2015	2015
		Stimulating Innovation in ASEAN Institutional	Nov
2013-28	Rajah RASIAH	Support, R&D Activity and Intelletual Property	2013
		Rights	2015
2013-27	Maria Monica WIHARDJA	Financial Integration Challenges in ASEAN	Nov
2013-27		beyond 2015	2013
	Tomohiro MACHIKITA and Yasushi UEKI	Who Disseminates Technology to Whom, How,	Nov
2013-26		and Why: Evidence from Buyer-Seller Business	2013
		Networks	2013
2013-25	Fukunari KIMURA	Reconstructing the Concept of "Single Market a	Oct
2013-23		Production Base" for ASEAN beyond 2015	2013
	Olivier CADOT Ernawati MUNADI	Streamlining NTMs in ASEAN:	Oct
2013-24	Lili Yan ING	The Way Forward	2013
		The way forward	2013
	Charles HARVIE,	Small and Medium Enterprises' Access to	Oat
2013-23	Dionisius NARJOKO,	Finance: Evidence from Selected Asian	Oct 2013
	Sothea OUM	Economies	2015
2012 22	Alan Khee-Jin TAN	Toward a Single Aviation Market in ASEAN:	Oct
2013-22	Alali Kiltt-Jili IAN	Regulatory Reform and Industry Challenges	2013
	Hisanobu SHISHIDO,	Moving MPAC Forward: Strengthening	
2012 21	Shintaro SUGIYAMA,	Public-Private Partnership, Improving Project	Oct
2013-21	Fauziah ZEN	Portfolio and in Search of Practical Financing	2013
		Schemes	

No.	Author(s)	Title	Year
2013-20	Barry DESKER, Mely CABALLERO-ANTH ONY, Paul TENG	Thought/Issues Paper on ASEAN Food Security: Towards a more Comprehensive Framework	Oct 2013
2013-19	Toshihiro KUDO, Satoru KUMAGAI, So UMEZAKI	Making Myanmar the Star Growth Performer in ASEAN in the Next Decade: A Proposal of Five Growth Strategies	Sep 2013
2013-18	Ruperto MAJUCA	Managing Economic Shocks and Macroeconomic Coordination in an Integrated Region: ASEAN Beyond 2015	Sep 2013
2013-17	Cassy LEE and Yoshifumi FUKUNAGA	Competition Policy Challenges of Single Market and Production Base	Sep 2013
2013-16	Simon TAY	Growing an ASEAN Voice? : A Common Platform in Global and Regional Governance	Sep 2013
2013-15	Danilo C. ISRAEL and Roehlano M. BRIONES	Impacts of Natural Disasters on Agriculture, Food Security, and Natural Resources and Environment in the Philippines	Aug 2013
2013-14	Allen Yu-Hung LAI and Seck L. TAN	Impact of Disasters and Disaster Risk Management in Singapore: A Case Study of Singapore's Experience in Fighting the SARS Epidemic	Aug 2013
2013-13	Brent LAYTON	Impact of Natural Disasters on Production Networks and Urbanization in New Zealand	Aug 2013
2013-12	Mitsuyo ANDO	Impact of Recent Crises and Disasters on Regional Production/Distribution Networks and Trade in Japan	Aug 2013
2013-11	Le Dang TRUNG	Economic and Welfare Impacts of Disasters in East Asia and Policy Responses: The Case of Vietnam	Aug 2013
2013-10	Sann VATHANA, Sothea OUM, Ponhrith KAN, Colas CHERVIER	Impact of Disasters and Role of Social Protection in Natural Disaster Risk Management in Cambodia	Aug 2013
2013-09	Sommarat CHANTARAT, Krirk PANNANGPETCH, Nattapong PUTTANAPONG, Preesan RAKWATIN, and Thanasin	Index-Based Risk Financing and Development of Natural Disaster Insurance Programs in Developing Asian Countries	Aug 2013

No.	Author(s)	Title	Year
	TANOMPONGPHANDH		
2013-08	Ikumo ISONO and Satoru	Long-run Economic Impacts of Thai Flooding:	July
2013-08	KUMAGAI	Geographical Simulation Analysis	2013
2013-07	Yoshifumi FUKUNAGA	Assessing the Progress of Services Liberalization in	May
2013-07	and Hikaru ISHIDO	the ASEAN-China Free Trade Area (ACFTA)	2013
	Ken ITAKURA, Yoshifumi	A CGE Study of Economic Impact of Accession of	May
2013-06	FUKUNAGA, and Ikumo	Hong Kong to ASEAN-China Free Trade Agreement	2013
	ISONO	Hong Kong to ASEAN-China Free Trade Agreement	2015
2012.05	Misa OKABE and Shujiro	The Impost of AETA on Intro AETA Trade	May
2013-05	URATA	The Impact of AFTA on Intra-AFTA Trade	2013
2012.04	Kahai SHIINO	How Far Will Hong Kong's Accession to ACFTA will	May
2013-04	Kohei SHIINO	Impact on Trade in Goods?	2013
2012.02	Cassey LEE and Yoshifumi	ASEAN Regional Cooperation on Competition	Apr
2013-03	FUKUNAGA	Policy	2013
	Yoshifumi FUKUNAGA	Tabing ASEAN, 1 ETA a tamonda the DCED	Jan
2013-02		Taking ASEAN+1 FTAs towards the RCEP:	2013
	and Ikumo ISONO	A Mapping Study	
		Impact of Liberalization and Improved Connectivity	Jan
2013-01	Ken ITAKURA	and Facilitation in ASEAN for the ASEAN Economic	2013
		Community	2013
2012-17	Sun XUEGONG, Guo	Market Entry Barriers for FDI and Private Investors:	Aug
2012-17	LIYAN, Zeng ZHENG	Lessons from China's Electricity Market	2012
2012-16	Yanrui WU	Electricity Market Integration: Global Trends and	Aug
2012-10		Implications for the EAS Region	2012
	Voumente CUANC Vonfei	Power Generation and Cross-border Grid Planning for	A 110
2012-15	Youngho CHANG, Yanfei	the Integrated ASEAN Electricity Market: A Dynamic	Aug
	LI	Linear Programming Model	2012
2012 14	Vonmi WILL Vunneng CIII	Economic Development, Energy Market Integration and	Aug
2012-14	Yanrui WU, Xunpeng SHI	Energy Demand: Implications for East Asia	2012
	Joshua AIZENMAN,	The Relationship between Structural Change and	Inter
2012-13	Minsoo LEE, and	Inequality: A Conceptual Overview with Special	July
	Donghyun PARK	Reference to Developing Asia	2012
2012 12	Hyun-Hoon LEE, Minsoo	Growth Policy and Inequality in Developing Asia:	July
2012-12	LEE, and Donghyun PARK	Lessons from Korea	2012

No.	Author(s)	Title	Year
2012-11	Cassey LEE	Knowledge Flows, Organization and Innovation: Firm-Level Evidence from Malaysia	June 2012
2012-10	Jacques MAIRESSE, Pierre MOHNEN, Yayun ZHAO, and Feng ZHEN	Globalization, Innovation and Productivity in Manufacturing Firms: A Study of Four Sectors of China	June 2012
2012-09	Ari KUNCORO	Globalization and Innovation in Indonesia: Evidence from Micro-Data on Medium and Large Manufacturing Establishments	June 2012
2012-08	Alfons PALANGKARAYA	The Link between Innovation and Export: Evidence from Australia's Small and Medium Enterprises	June 2012
2012-07	Chin Hee HAHN and Chang-Gyun PARK	Direction of Causality in Innovation-Exporting Linkage: Evidence on Korean Manufacturing	June 2012
2012-06	Keiko ITO	Source of Learning-by-Exporting Effects: Does Exporting Promote Innovation?	June 2012
2012-05	Rafaelita M. ALDABA	Trade Reforms, Competition, and Innovation in the Philippines	June 2012
2012-04	Toshiyuki MATSUURA and Kazunobu HAYAKAWA	The Role of Trade Costs in FDI Strategy of Heterogeneous Firms: Evidence from Japanese Firm-level Data	June 2012
2012-03	Kazunobu HAYAKAWA, Fukunari KIMURA, and Hyun-Hoon LEE	How Does Country Risk Matter for Foreign Direct Investment?	Feb 2012
2012-02	Ikumo ISONO, Satoru KUMAGAI, Fukunari KIMURA	Agglomeration and Dispersion in China and ASEAN: A Geographical Simulation Analysis	Jan 2012
2012-01	Mitsuyo ANDO and Fukunari KIMURA	How Did the Japanese Exports Respond to Two Crises in the International Production Network?: The Global Financial Crisis and the East Japan Earthquake	Jan 2012
2011-10	Tomohiro MACHIKITA and Yasushi UEKI	Interactive Learning-driven Innovation in Upstream-Downstream Relations: Evidence from Mutual Exchanges of Engineers in Developing Economies	Dec 2011
2011-09	Joseph D. ALBA, Wai-Mun CHIA, and Donghyun	Foreign Output Shocks and Monetary Policy Regimes in Small Open Economies: A DSGE Evaluation of East	Dec 2011

No.	Author(s)	Title	Year
	PARK	Asia	
2011-08	Tomohiro MACHIKITA and Yasushi UEKI	Impacts of Incoming Knowledge on Product Innovation: Econometric Case Studies of Technology Transfer of Auto-related Industries in Developing Economies	Nov 2011
2011-07	Yanrui WU	Gas Market Integration: Global Trends and Implications for the EAS Region	Nov 2011
2011-06	Philip Andrews-SPEED	Energy Market Integration in East Asia: A Regional Public Goods Approach	Nov 2011
2011-05	Yu SHENG, Xunpeng SHI	Energy Market Integration and Economic Convergence: Implications for East Asia	Oct 2011
2011-04	Sang-Hyop LEE, Andrew MASON, and Donghyun PARK	Why Does Population Aging Matter So Much for Asia? Population Aging, Economic Security and Economic Growth in Asia	Aug 2011
2011-03	Xunpeng SHI, Shinichi GOTO	Harmonizing Biodiesel Fuel Standards in East Asia: Current Status, Challenges and the Way Forward	May 2011
2011-02	Hikari ISHIDO	Liberalization of Trade in Services under ASEAN+n : A Mapping Exercise	May 2011
2011-01	Kuo-I CHANG, Kazunobu HAYAKAWA Toshiyuki MATSUURA	Location Choice of Multinational Enterprises in China: Comparison between Japan and Taiwan	Mar 2011
2010-11	Charles HARVIE, Dionisius NARJOKO, Sothea OUM	Firm Characteristic Determinants of SME Participation in Production Networks	Oct 2010
2010-10	Mitsuyo ANDO	Machinery Trade in East Asia, and the Global Financial Crisis	Oct 2010
2010-09	Fukunari KIMURA Ayako OBASHI	International Production Networks in Machinery Industries: Structure and Its Evolution	Sep 2010
2010-08	Tomohiro MACHIKITA, Shoichi MIYAHARA, Masatsugu TSUJI, and Yasushi UEKI	Detecting Effective Knowledge Sources in Product Innovation: Evidence from Local Firms and MNCs/JVs in Southeast Asia	Aug 2010

No.	Author(s)	Title	Year
2010-07	Tomohiro MACHIKITA, Masatsugu TSUJI, and Yasushi UEKI	How ICTs Raise Manufacturing Performance: Firm-level Evidence in Southeast Asia	Aug 2010
2010-06	Xunpeng SHI	Carbon Footprint Labeling Activities in the East Asia Summit Region: Spillover Effects to Less Developed Countries	July 2010
2010-05	Kazunobu HAYAKAWA, Fukunari KIMURA, and Tomohiro MACHIKITA	Firm-level Analysis of Globalization: A Survey of the Eight Literatures	Mar 2010
2010-04	Tomohiro MACHIKITA and Yasushi UEKI	The Impacts of Face-to-face and Frequent Interactions on Innovation: Upstream-Downstream Relations	Feb 2010
2010-03	Tomohiro MACHIKITA and Yasushi UEKI	Innovation in Linked and Non-linked Firms: Effects of Variety of Linkages in East Asia	Feb 2010
2010-02	Tomohiro MACHIKITA and Yasushi UEKI	Search-theoretic Approach to Securing New Suppliers: Impacts of Geographic Proximity for Importer and Non-importer	Feb 2010
2010-01	Tomohiro MACHIKITA and Yasushi UEKI	Spatial Architecture of the Production Networks in Southeast Asia: Empirical Evidence from Firm-level Data	Feb 2010
2009-23	Dionisius NARJOKO	Foreign Presence Spillovers and Firms' Export Response: Evidence from the Indonesian Manufacturing	Nov 2009
2009-22	Kazunobu HAYAKAWA, Daisuke HIRATSUKA, Kohei SHIINO, and Seiya SUKEGAWA	Who Uses Free Trade Agreements?	Nov 2009
2009-21	Ayako OBASHI	Resiliency of Production Networks in Asia: Evidence from the Asian Crisis	Oct 2009
2009-20	Mitsuyo ANDO and Fukunari KIMURA	Fragmentation in East Asia: Further Evidence	Oct 2009
2009-19	Xunpeng SHI	The Prospects for Coal: Global Experience and Implications for Energy Policy	Sept 2009

No.	Author(s)	Title	Year
2000 10	Sothea OUM	Income Distribution and Poverty in a CGE	Jun
2009-18		Framework: A Proposed Methodology	2009
2009-17	Erlinda M. MEDALLA	ASEAN Rules of Origin: Lessons and	Jun
2009-17	and Jenny BALBOA	Recommendations for the Best Practice	2009
2009-16	Masami ISHIDA	Special Economic Zones and Economic Corridors	Jun 2009
		Border Area Development in the GMS: Turning the	May
2009-15	Toshihiro KUDO	Periphery into the Center of Growth	2009
2009-14	Claire HOLLWEG and	Measuring Regulatory Restrictions in Logistics	Apr
2009-14	Marn-Heong WONG	Services	2009
2009-13	Loreli C. De DIOS	Business View on Trade Facilitation	Apr 2009
	Patricia SOURDIN and		
2009-12	Richard POMFRET	Monitoring Trade Costs in Southeast Asia	2009
2000 11	Philippa DEE and	Barriers to Trade in Health and Financial Services in	Apr
2009-11	Huong DINH	ASEAN	2009
2000 10	Sayuri SHIRAI	The Impact of the US Subprime Mortgage Crisis on	Apr
2009-10		the World and East Asia: Through Analyses of	2009
		Cross-border Capital Movements	
2009-09	Mitsuyo ANDO and	International Production Networks and Export/Import Responsiveness to Exchange Rates: The Case of	Mar
2007-07	Akie IRIYAMA	Japanese Manufacturing Firms	2009
	Archanun	Vertical and Horizontal FDI Technology	Mar
2009-08	KOHPAIBOON	Spillovers:Evidence from Thai Manufacturing	2009
	Kazunobu HAYAKAWA,	Spinovers. Evidence nom mai manaractimity	2007
2009-07	Fukunari KIMURA, and	Gains from Fragmentation at the Firm Level:	Mar
2009 07	Toshiyuki MATSUURA	Evidence from Japanese Multinationals in East Asia	2009
		Plant Entry in a More	
2009-06	Dionisius A. NARJOKO	LiberalisedIndustrialisationProcess: An Experience	Mar
		of Indonesian Manufacturing during the 1990s	2009
	Kazunobu HAYAKAWA,		Mar
2009-05	Fukunari KIMURA, and	d Firm-level Analysis of Globalization: A Survey	
	Tomohiro MACHIKITA		2009

No.	Author(s)	Title	Year
2009-04	Chin Hee HAHN and Chang-Gyun PARK	Learning-by-exporting in Korean Manufacturing: A Plant-level Analysis	Mar 2009
2009-03	Ayako OBASHI	Stability of Production Networks in East Asia: Duration and Survival of Trade	Mar 2009
2009-02	Fukunari KIMURA	The Spatial Structure of Production/Distribution Networks and Its Implication for Technology Transfers and Spillovers	Mar 2009
2009-01	Fukunari KIMURA and Ayako OBASHI	International Production Networks: Comparison between China and ASEAN	Jan 2009
2008-03	Kazunobu HAYAKAWA and Fukunari KIMURA	The Effect of Exchange Rate Volatility on International Trade in East Asia	Dec 2008
2008-02	Satoru KUMAGAI, Toshitaka GOKAN, Ikumo ISONO, and Souknilanh KEOLA	Predicting Long-Term Effects of Infrastructure Development Projects in Continental South East Asia: IDE Geographical Simulation Model	Dec 2008
2008-01	Kazunobu HAYAKAWA, Fukunari KIMURA, and Tomohiro MACHIKITA	Firm-level Analysis of Globalization: A Survey	Dec 2008